#### State of Vermont SDIA Plan



# Quarterly Plan Review

For the Period From July 1, 2016 to September 30, 2016

## TABLE OF CONTENTS

Executive Summary

Plan Assets

Contributions

Participation

Distributions

Participant Services

Great-West Update

Disclosures

# **EXECUTIVE SUMMARY**

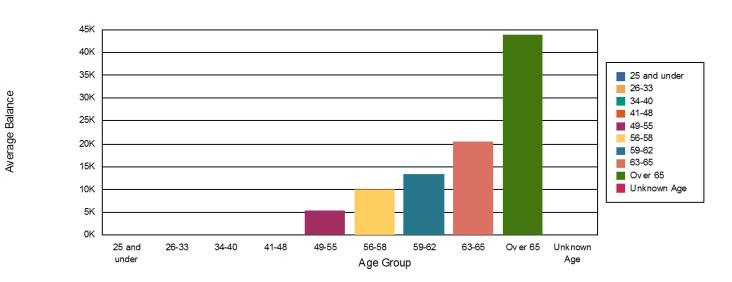
#### **Total Assets**

<b>♦</b>	Assets at September 30, 2016	\$51.03
<b>♦</b>	Less assets at June 30, 2016	<u>\$52.72</u>
<b>♦</b>	Asset change for the quarter	- \$1.69
	Asset Components	
<b>♦</b>	Contributions for the quarter	\$0.00
<b>♦</b>	Less distributions for the quarter	-\$1.98
<b>♦</b>	Net investment gain for the quarter	<u>\$0.29</u>
<b>♦</b>	Asset change for the quarter	- \$1.69

#### **EXECUTIVE SUMMARY**

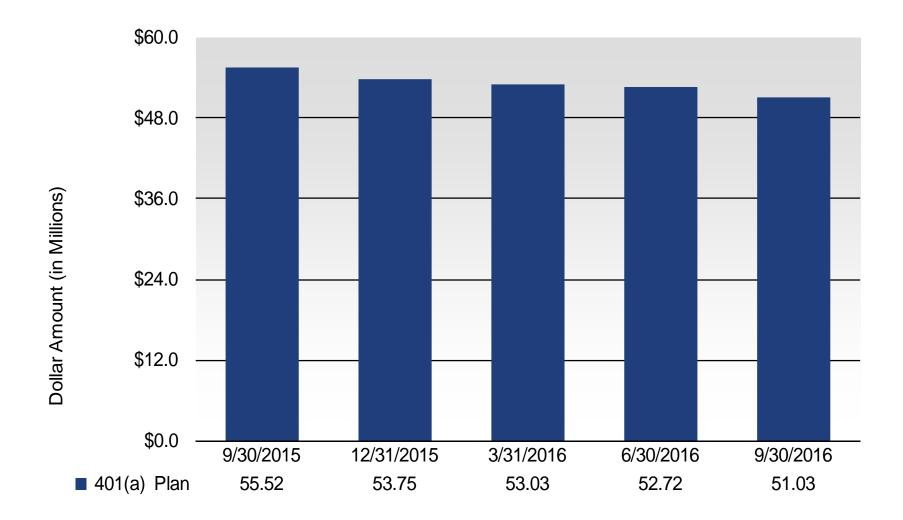
- ♦ Plan assets were at \$51.03 million as of September 30, 2016
- ♦ Plan assets decreased by \$1.69 million (3.2%) from July 1, 2016 to September 30, 2016
- ◆ Contributions were \$0.00 million from July 1, 2016 to September 30, 2016
- ♦ From July 1, 2016 to September 30, 2016 there were 1,376 participants

## AVERAGE PARTICIPANT BALANCE BY AGE GROUP

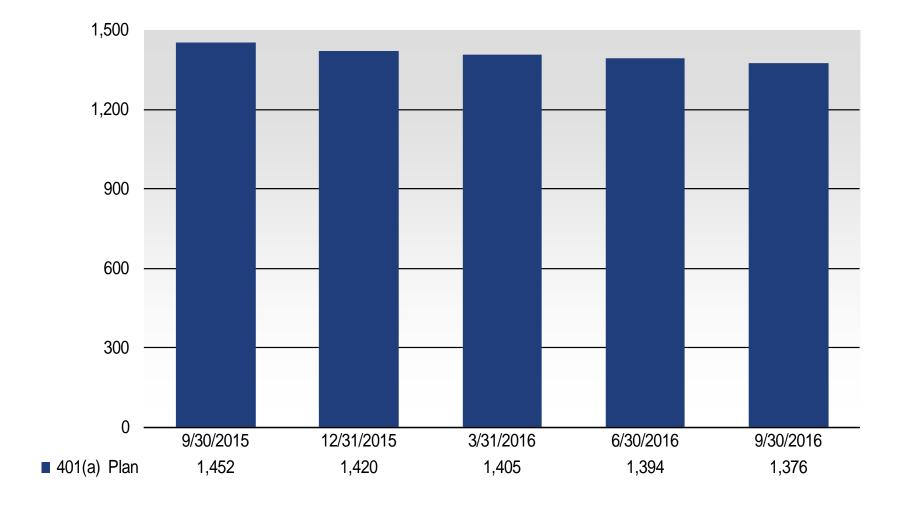


		Participants With		
	Age Group	Balances	Total Balance	Average Balance
	25 and under	0	\$0.00	\$0.00
	26-33	0	\$0.00	\$0.00
	34-40	0	\$0.00	\$0.00
	41-48	0	\$0.00	\$0.00
	49-55	11	\$43,331.43	\$3,939.22
	56-58	21	\$218,823.47	\$10,420.17
	59-62	94	\$1,272,676.05	\$13,539.11
	63-65	141	\$2,825,511.68	\$20,039.09
	Over 65	1,083	\$46,664,902.80	\$43,088.55
	Unknown Age	0	\$0.00	\$0.00
Summary		1,350	\$51,025,245.43	\$37,796.48

# **ASSET GROWTH**



# PLAN PARTICIPATION



### BENEFIT PAYMENT DISTRIBUTION

#### Full Withdrawals

Benefit Payment
Death
Retirement
Separation of Service
Total Full Withdrawals:

Benefit Payment

#### **Partial Withdrawals**

Death
Minimum Distribution
Retirement
Separation of Service
Total Partial Withdrawals:

#### Periodic Payments

Beneficiary Payment
Death
Minimum Distribution
Retirement
Total Periodic Payments:

4/1/2016 to 6/30/2016			7/1/2016 to 9/30/2016			
Amount	Pct	Count	Amount	Pct	Count	
6,600	1.0%	1	3,214	0.2%	2	
23,567	3.6%	1	367,547	18.6%	7	
154,498	23.5%	9	385,558	19.5%	11	
83,817	12.8%	5	302,459	15.3%	5	
268,482	40.9%	16	1,058,779	53.6%	25	
1,500	0.2%	1	0	0.0%	0	
45,224	6.9%	5	138,564	7.0%	7	
1,776	0.3%	3	30,333	1.5%	8	
53,540	8.1%	4	36,678	1.9%	6	
45,271	6.9%	6	10,119	0.5%	2	
147,310	22.4%	19	215,694	10.9%	23	
48,299	7.4%	23	92,671	4.7%	33	
6,865	1.0%	3	32,506	1.6%	9	
110,077	16.8%	92	506,818	25.7%	190	
76,028	11.6%	37	69,172	3.5%	40	
241,269	36.7%	155	701,166	35.5%	272	
657,061	100.0%	190	1,975,639	100.0%	320	

# KEYTALK® STATISTICS

	Plan Totals			
	4/1/2016 to	4/1/2016 to 6/30/2016 7/1/20		
Category	Total	Pct	Total	Pct
Change Passcode	13	86.7%	13	100.0%
Inq Acct Bal	2	13.3%	-	0.0%
Inq Rates	-	0.0%	-	0.0%
Order Passcode	-	0.0%	-	0.0%
Inq Tran Hist	-	0.0%	-	0.0%
Inq Uval	-	0.0%	-	0.0%
Req Pin	-	0.0%	-	0.0%
GRAND TOTAL	15	100.0%	13	100.0%

Avg	Unique Callers Per Month
Avg	Total Calls Per Month
Avg	Rolled to Customer Service Per Month
Pct	Transferred to CSR

27	22
38	31
23	23
60.5%	74.2%

# INTERNET STATISTICS

	Plan Totals			
	4/1/2016 to	6/30/2016	7/1/2016 to	9/30/2016
Category	Total	Pct	Total	Pct
Account And Certificates Overview	21	19.6%	21	15.0%
Allocation And Asset Allocation	2	1.9%	6	4.3%
Disbursement Summary	17	15.9%	17	12.1%
Address Change	-	0.0%	1	0.7%
Beneficiaries	1	0.9%	2	1.4%
Change Passcode	4	3.7%	7	5.0%
Disbursement Summary	17	15.9%	17	12.1%
Email Address	7	6.5%	9	6.4%
Indic Data	2	1.9%	3	2.1%
Ing Acct Bal	2	1.9%	4	2.9%
Ing Acct Sum	_	0.0%	-	0.0%
Ing Asset Alloc Comparison	_	0.0%	1	0.7%
Ing Bal Comparison	2	1.9%	2	1.4%
Ing Bal History	4	3.7%	6	4.3%
Ing Bene	5	4.7%	8	5.7%
Ing Elec Stmts	_	0.0%	-	0.0%
Ing Fund Overview	_	0.0%	4	2.9%
Ing Fund Prospectus	_	0.0%	1	0.7%
Ing Fund Returns	_	0.0%	2	1.4%
Ing Funds Trnd	_	0.0%	_	0.0%
Ing O/L Forms	_	0.0%	-	0.0%
Inq Online Prospectus	_	0.0%	_	0.0%
Ing Per Rate Return	3	2.8%	7	5.0%
Ing Rates	_	0.0%	1	0.7%
Ing Stmt On Demand	_	0.0%	-	0.0%
Ing Tran Hist	2	1.9%	5	3.6%
Ing Trfs - Comp/Pend/Perd	_	0.0%	_	0.0%
Ing Uval	_	0.0%	_	0.0%
Inquire Address	11	10.3%	11	7.9%
Order Passcode	3	2.8%	1	0.7%
Registration	4	3.7%	4	2.9%
Transaction Downloads	_	0.0%	-	0.0%
GRAND TOTAL	107	100.0%	140	100.0%
Avg Distinct Visitors Per Month	41		45	
Avg Number of Successful Logins Per Month	92		105	
Average # of Logins per Visitor	2.2		2.3	

#### **DISCLOSURES**

Core securities, when offered, are offered through GWFS Equities, Inc. and/or other broker dealers.

GWFS Equities, Inc., Member FINRA/SIPC, is a wholly owned subsidiary of Great-West Life & Annuity Insurance Company. Great-West Financial® refers to products and services provided by Great-West Life & Annuity Insurance Company (GWL&A), Corporate Headquarters: Greenwood Village, CO; Great-West Life & Annuity Insurance Company of New York (GWL&A of NY), Home Office: White Plains, NY; and their subsidiaries and affiliates. The trademarks, logos, service marks, and design elements used are owned by GWL&A.

