State of Vermont SDIA Plan



Quarterly Plan Review

For the Period From January 1, 2015 to March 31, 2015

TABLE OF CONTENTS

Executive Summary

Plan Assets

Contributions

Participation

Distributions

Participant Services

Great West Update

Disclosures



EXECUTIVE SUMMARY

Total Assets

 ◆ Assets at March 31, 2015 ◆ Less assets at December 31, 2014 ◆ Asset change for the quarter 	\$57.68 <u>\$58.54</u> - \$0.86
Asset Components	
◆ Contributions for the quarter	\$0.00
◆ Less distributions for the quarter	-\$1.19
◆ Net investment gain for the quarter	<u>\$0.33</u>
◆ Asset change for the quarter	- \$0.86

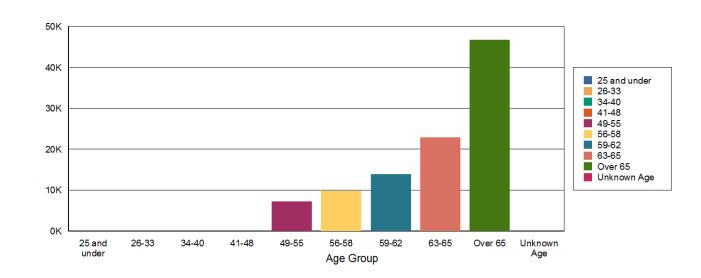


EXECUTIVE SUMMARY

- ◆ Plan assets were at \$57.68 million as of March 31, 2015
- ♦ Plan assets decreased by \$0.86 million (1.5%) from January 1, 2015 to March 31, 2015
- ♦ Contributions were \$0.00 million from January 1, 2015 to March 31, 2015
- ♦ From January 1, 2015 to March 31, 2015 there were 1,509 participants



AVERAGE PARTICIPANT BALANCE BY AGE GROUP

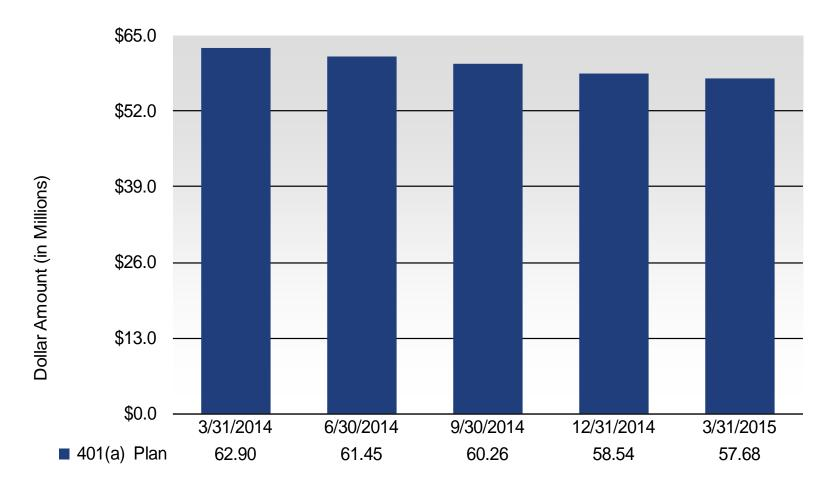


		Participants		Average
	Age Group	With Balances	Total Balance	Balance
	25 and under	0	\$0.00	\$0.00
	26-33	0	\$0.00	\$0.00
	34-40	0	\$0.00	\$0.00
	41-48	0	\$0.00	\$0.00
	49-55	17	\$123,454.81	\$7,262.05
	56-58	43	\$421,441.94	\$9,800.98
	59-62	138	\$1,912,410.93	\$13,858.05
	63-65	189	\$4,328,944.90	\$22,904.47
	Over 65	1,088	\$50,894,408.22	\$46,777.95
	Unknow n Age	0	\$0.00	\$0.00
Summary		1,475	\$57,680,660.80	\$39,105.53



Average Balance

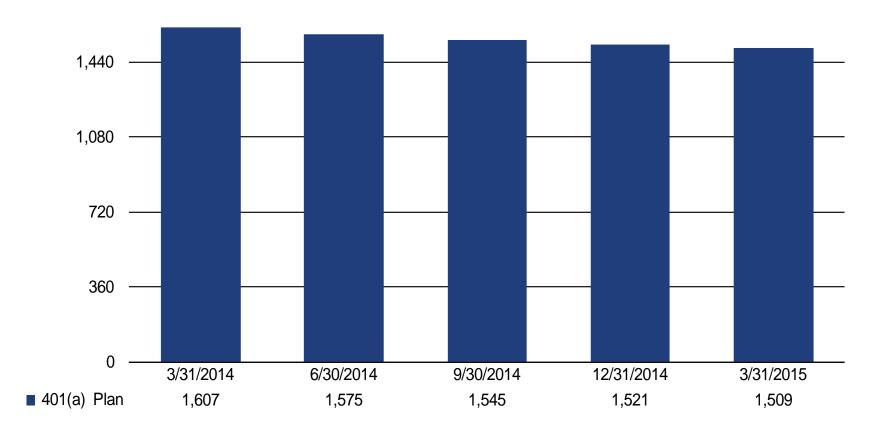
ASSET GROWTH





PLAN PARTICIPATION

1,800





BENEFIT PAYMENT DISTRIBUTION

Full Withdrawals

Benefit Payment
Death
Retirement
Separation of Service
Total Full Withdrawals:

Partial Withdrawals

Benefit Payment
Death
Minimum Distribution
Retirement
Separation of Service
Total Partial Withdrawals:

Periodic Payments

Beneficiary Payment
Death
Minimum Distribution
Retirement
Total Periodic Payments:

10/1/2014 to 12/31/2014			1/1/2015 to 3/31/2015			
Amount	Pct	Count	Amount	Pct	Count	
0	0.0%	0	9,304	0.8%	4	
235,534	11.4%	7	181,367	15.2%	6	
2,813	0.1%	3	7,267	0.6%	2	
160,046	7.7%	6	549,976	46.1%	0	
398,393	19.2%	16	747,913	62.7%	12	
0	0.0%	0	11,000	0.9%	2	
7,209	0.3%	2	59,796	5.0%	7	
28,235	1.4%	13	12,076	1.0%	10	
0	0.0%	0	389	0.0%	1	
180,452	8.7%	16	53,133	4.5%	9	
215,897	10.4%	31	136,394	11.4%	29	
144,938	7.0%	38	28,275	2.4%	21	
18,754	0.9%	7	8,360	0.7%	4	
1,165,103	56.2%	413	164,991	13.8%	77	
130,735	6.3%	44	106,783	9.0%	40	
1,459,530	70.4%	502	308,409	25.9%	142	
2,073,820	100.0%	549	1,192,717	100.0%	183	



KEYTALK® STATISTICS

	Plan Totals			
	10/1/2014 to 12/31/2014		1/1/2015 to 3/31/2015	
Category	Total	Pct	Total	Pct
Change Passcode	13	100.0%	20	95.2%
Inq Acct Bal	-	0.0%	1	4.8%
GRAND TOTAL	13	100.0%	21	100.0%

Avg	Unique Callers Per Month
Avg	Total Calls Per Month
Avg	Rolled to Customer Service Per Month
Pct	Transferred to CSR

29	29
38	36
25	27
65.8%	75.0%



INTERNET STATISTICS

	Plan Totals			
	10/1/2014 to 12/31/2014		1/1/2015 to 3/31/2015	
Category	Total	Pct	Total	Pct
Account And Certificates Overview	26	17.8%	109	31.8%
Allocation And Asset Allocation	6	4.1%	6	1.7%
Disbursement Summary	22	15.1%	48	14.0%
Address Change	1	0.7%	1	0.3%
Beneficiaries	1	0.7%	2	0.6%
Change Passcode	5	3.4%	6	1.7%
Disbursement Summary	22	15.1%	48	14.0%
Email Address	3	2.1%	4	1.2%
Indic Data	2	1.4%	5	1.5%
Inq Acct Bal	2	1.4%	8	2.3%
Inq Acct Sum	-	0.0%	1	0.3%
Inq Bal Comparison	5	3.4%	2	0.6%
Inq Bal History	12	8.2%	12	3.5%
Inq Bene	6	4.1%	8	2.3%
Inq Fund Overview	1	0.7%	1	0.3%
Inq Fund Prospectus	1	0.7%	1	0.3%
Inq Fund Returns	1	0.7%	-	0.0%
Inq Per Rate Return	6	4.1%	8	2.3%
Inq Tran Hist	7	4.8%	51	14.9%
Inquire Address	10	6.8%	9	2.6%
Order Passcode	2	1.4%	-	0.0%
Registration	5	3.4%	10	2.9%
Transaction Downloads	-	0.0%	3	0.9%
GRAND TOTAL	146	100.0%	343	100.0%
Avg Distinct Visitors Per Month	51		60	
Avg Number of Successful Logins Per Month	142		200	
Average # of Logins per Visitor	2.8		3.3	





DISCLOSURES

Core securities, when offered, are offered through GWFS Equities, Inc. and/or other broker dealers.

GWFS Equities, Inc., Member FINRA/SIPC, is a wholly owned subsidiary of Great-West Life & Annuity Insurance Company. Great-West Financial® refers to products and services provided by Great-West Life & Annuity Insurance Company (GWL&A), Corporate Headquarters: Greenwood Village, CO; Great-West Life & Annuity Insurance Company of New York (GWL&A of NY), Home Office: White Plains, NY; and their subsidiaries and affiliates. The trademarks, logos, service marks, and design elements used are owned by GWL&A.

