State of Vermont SDIA Plan



Quarterly Plan Review

For the Period From April 1, 2015 to June 30, 2015

TABLE OF CONTENTS

- Plan Summary
- Assets
- Participation
- Distributions
- Plan Services
- Disclosures
- Returns



PLAN SUMMARY

Total Assets

◆ Assets at June 30, 2015	\$56.85			
◆ Less assets at March 31, 2015	<u>\$57.68</u>			
 Asset change for the quarter 	- \$0.83			
Asset Components				
 Contributions for the quarter 	\$0.00			
 Less distributions for the quarter 	-\$1.17			
 Net investment gain for the quarter 	<u>\$0.34</u>			
◆ Asset change for the quarter	- \$0.83			

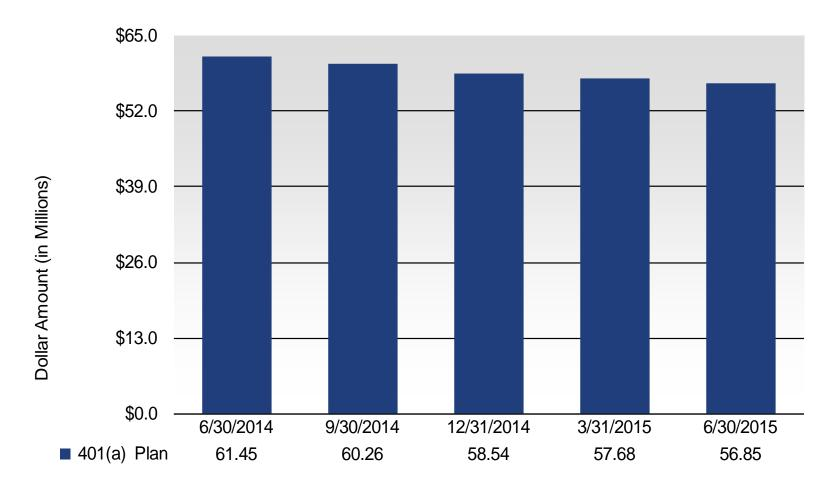


PLAN SUMMARY

- ◆ Plan assets were at \$56.85 million as of June 30, 2015
- ♦ Plan assets decreased by \$0.83 million (1.4%) from April 1, 2015 to June 30, 2015
- ♦ Contributions were \$0.00 million from April 1, 2015 to June 30, 2015
- ◆ From April 1, 2015 to June 30, 2015 there were 1,478 participants

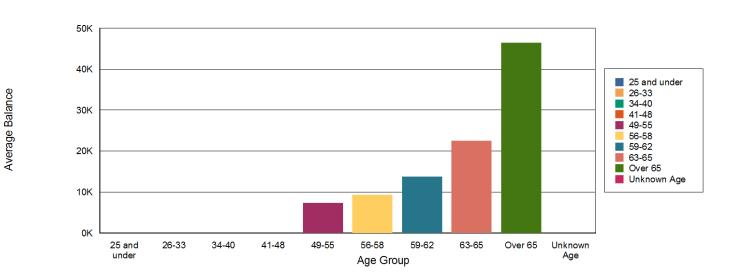


ASSETS





AVERAGE PARTICIPANT BALANCE BY AGE GROUP

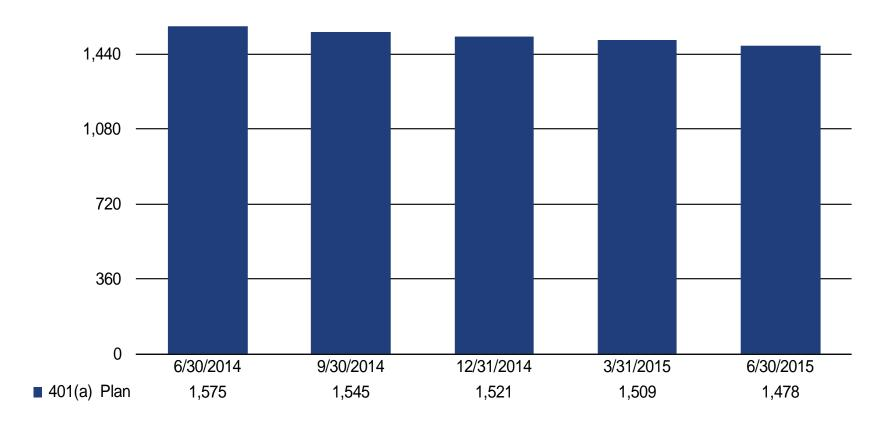


		Participants		Average
	Age Group	With Balances	Total Balance	Balance
	25 and under	0	\$0.00	\$0.00
	26-33	0	\$0.00	\$0.00
	34-40	0	\$0.00	\$0.00
	41-48	0	\$0.00	\$0.00
	49-55	17	\$124,191.83	\$7,305.40
	56-58	34	\$316,635.64	\$9,312.81
	59-62	130	\$1,779,743.27	\$13,690.33
	63-65	178	\$4,005,868.27	\$22,504.88
	Over 65	1,090	\$50,625,731.26	\$46,445.63
	Unknow n Age	0	\$0.00	\$0.00
Summary		1,449	\$56,852,170.27	\$39,235.45



PLAN PARTICIPATION

1,800





BENEFIT PAYMENT DISTRIBUTION

Full Withdrawals

Benefit Payment
Death
Retirement
Separation of Service
Total Full Withdrawals:

Partial Withdrawals

Benefit Payment
Death
Minimum Distribution
Retirement
Separation of Service
Total Partial Withdrawals:

Periodic Payments

Beneficiary Payment
Death
Minimum Distribution
Retirement
Total Periodic Payments:

1/1/2015	to 3/31/20	15	4/1/2015	5 to 6/30/20	15
Amount	Pct	Count	Amount	Pct	Count
9,304	0.8%	4	0	0.0%	0
181,367	15.2%	6	224,224	19.2%	8
7,267	0.6%	2	57,349	4.9%	4
549,976	46.1%	17	365,095	31.2%	16
747,913	62.7%	29	646,667	55.3%	28
11,000	0.9%	2	0	0.0%	0
59,796	5.0%	7	113,250	9.7%	6
12,076	1.0%	10	17,725	1.5%	7
389	0.0%	1	0	0.0%	0
53,133	4.5%	9	127,358	10.9%	10
136,394	11.4%	29	258,333	22.1%	23
28,275	2.4%	21	68,899	5.9%	21
8,360	0.7%	4	4,194	0.4%	2
164,991	13.8%	77	106,993	9.2%	86
106,783	9.0%	40	83,433	7.1%	39
308,409	25.9%	142	263,519	22.6%	148
1,192,717	100.0%	200	1,168,519	100.0%	199



KEYTALK® STATISTICS

	Plan Totals			
	1/1/2015 to	3/31/2015	4/1/2015 to	6/30/2015
Category	Total	Pct	Total	Pct
Change Passcode	20	95.2%	18	100.0%
Inq Acct Bal	1	4.8%	-	0.0%
GRAND TOTAL	21	100.0%	18	100.0%

Avg	Unique Callers Per Month
Avg	Total Calls Per Month
Avg	Rolled to Customer Service Per Month
Pct	Transferred to CSR

29	30
36	44
27	33
75.0%	75.0%



INTERNET STATISTICS

		Plan Totals		
	1/1/2015 to	3/31/2015	4/1/2015 to	6/30/2015
Category	Total	Pct	Total	Pct
Account And Certificates Overview	109	31.8%	109	41.8%
Allocation And Asset Allocation	6	1.7%	3	1.1%
Disbursement Summary	48	14.0%	18	6.9%
Address Change	1	0.3%	1	0.4%
Beneficiaries	2	0.6%	2	0.8%
Change Passcode	6	1.7%	4	1.5%
Disbursement Summary	48	14.0%	18	6.9%
Email Address	4	1.2%	4	1.5%
Indic Data	5	1.5%	4	1.5%
Inq Acct Bal	8	2.3%	6	2.3%
Inq Acct Sum	1	0.3%	-	0.0%
Inq Asset Alloc Comparison	-	0.0%	1	0.4%
Inq Bal Comparison	2	0.6%	2	0.8%
Inq Bal History	12	3.5%	10	3.8%
Inq Bene	8	2.3%	3	1.1%
Inq Fund Overview	1	0.3%	1	0.4%
Inq Fund Prospectus	1	0.3%	1	0.4%
Inq Fund Returns	-	0.0%	1	0.4%
Inq Per Rate Return	8	2.3%	6	2.3%
Inq Tran Hist	51	14.9%	52	19.9%
Inq Uval	-	0.0%	1	0.4%
Inquire Address	9	2.6%	8	3.1%
Order Passcode	-	0.0%	1	0.4%
Registration	10	2.9%	5	1.9%
Transaction Downloads	3	0.9%	-	0.0%
GRAND TOTAL	343	100.0%	261	100.0%
Avg Distinct Visitors Per Month	60	<u>_</u>	47	

Avg Distinct Visitors Per Month
Avg Number of Successful Logins Per Month
Average # of Logins per Visitor

60	47
200	146
3.3	3.1



DISCLOSURES

Core securities, when offered, are offered through GWFS Equities, Inc. and/or other broker dealers.

GWFS Equities, Inc., Member FINRA/SIPC, is a wholly owned subsidiary of Great-West Life & Annuity Insurance Company. Great-West Financial® refers to products and services provided by Great-West Life & Annuity Insurance Company (GWL&A), Corporate Headquarters: Greenwood Village, CO; Great-West Life & Annuity Insurance Company of New York (GWL&A of NY), Home Office: White Plains, NY; and their subsidiaries and affiliates. The trademarks, logos, service marks, and design elements used are owned by GWL&A.

