

Bright tomorrows begin today.

# **Quarterly Plan Review**

#### State of Vermont SDIA Plan

For the Period From July 1, 2014 to September 30, 2014



# TABLE OF CONTENTS

Plan Summary

**Plan Assets** 

Participation

Distributions

**Participant Services** 

**Great-West Update** 

Disclosures



### PLAN SUMMARY

#### Total Assets

<ul> <li>Assets at September 30, 2014</li> </ul>	\$60.26
<ul> <li>Less assets at June 30, 2014</li> </ul>	<u>\$61.45</u>
<ul> <li>Asset change for the quarter</li> </ul>	- \$1.19

#### **Asset Components**

<ul> <li>Contributions for the quarter</li> </ul>	\$0.00
<ul> <li>Less distributions for the quarter</li> </ul>	-\$1.60
<ul> <li>Net investment gain for the quarter</li> </ul>	<u>\$0.41</u>
<ul> <li>Asset change for the quarter</li> </ul>	- \$1.19

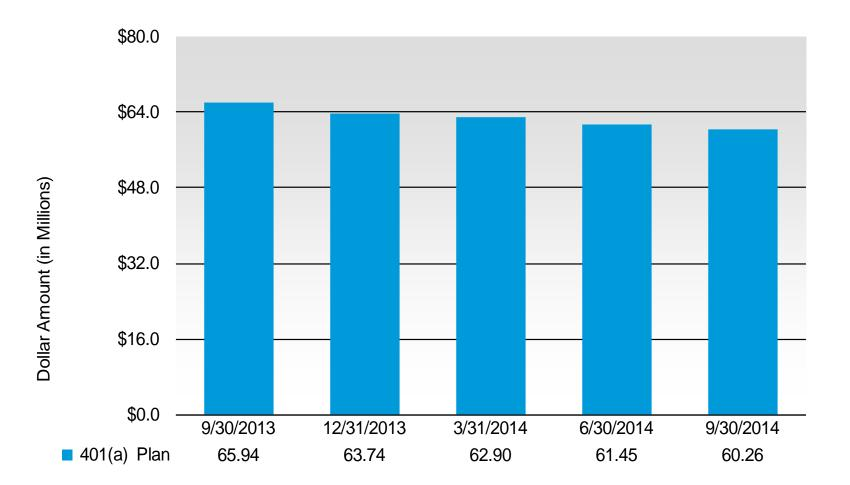


### PLAN SUMMARY

- ♦ Plan assets were at \$60.26 million as of September 30, 2014
- ◆ Plan assets decreased by \$1.19 million (1.9%) from July 1, 2014 to September 30, 2014
- ♦ Contributions were \$0.00 million from July 1, 2014 to September 30, 2014
- ♦ From July 1, 2014 to September 30, 2014 there were 1,545 participants



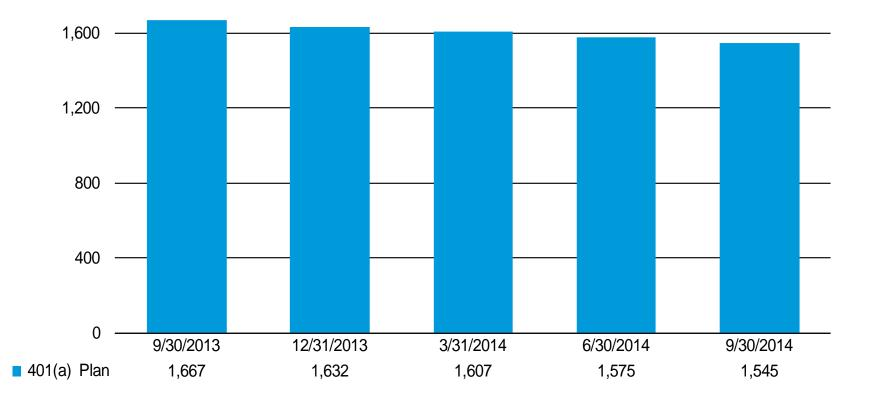
### ASSET GROWTH



G REAT-WEST

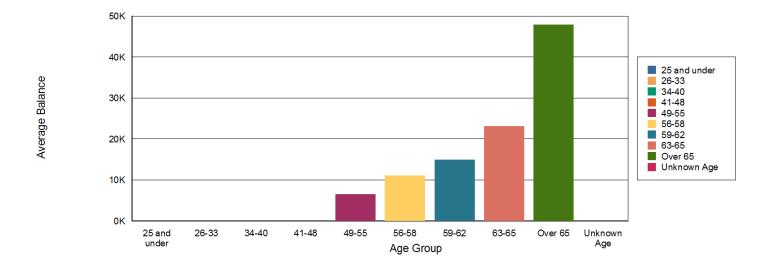
# PLAN PARTICIPATION

2,000



G REAT-WEST

# AVERAGE PARTICIPANT BALANCE BY AGE GROUP



		Participants		
	Age Group	With Balances	Total Balance	Balance
	25 and under	0	\$0.00	\$0.00
	26-33	0	\$0.00	\$0.00
	34-40	0	\$0.00	\$0.00
	41-48	0	\$0.00	\$0.00
	49-55	22	\$141,795.42	\$6,445.25
	56-58	44	\$488,600.62	\$11,104.56
	59-62	157	\$2,335,459.94	\$14,875.54
	63-65	197	\$4,557,232.93	\$23,133.16
	Over 65	1,100	\$52,734,883.57	\$47,940.80
	Unknow n Age	0	\$0.00	\$0.00
Summary		1,520	\$60,257,972.48	\$39,643.40

G R E A T-WEST

# **BENEFIT PAYMENT DISTRIBUTION**

	4/1/2014	4/1/2014 to 6/30/2014		7/1/2014 to 9/30/2014		
	Amount	Pct	Count	Amount	Pct	Count
<u>Full Withdrawals</u>				·		
Benefit Payment	0	0.0%	0	10,153	0.6%	1
Death	613,520	33.5%	13	57,890	3.6%	4
Retirement	0	0.0%	0	19,880	1.2%	1
Separation of Service	766,366	41.8%	19	597,840	37.3%	0
Total Full Withdrawals:	1,379,886	75.3%	32	685,762	42.7%	6
Partial Withdrawals						
Death	77,845	4.2%	5	36,287	2.3%	3
Minimum Distribution	8,229	0.4%	7	18,982	1.2%	7
Separation of Service	122,290	6.7%	15	55,377	3.5%	11
Total Partial Withdrawals:	208,364	11.4%	27	110,646	6.9%	21
Periodic Payments						
Beneficiary Payment	38,551	2.1%	21	79,703	5.0%	29
Death	0	0.0%	0	18,252	1.1%	4
Minimum Distribution	109,325	6.0%	79	610,597	38.0%	199
Retirement	97,285	5.3%	37	99,956	6.2%	38
Total Periodic Payments:	245,161	13.4%	137	808,508	50.4%	270
	1,833,411	100.0%	196	1,604,916	100.0%	297

# KEYTALK<sup>®</sup> STATISTICS

	Plan Totals			
	4/1/2014 to 6/30/2014		7/1/2014 to 9/30/2014	
Category	Total	Pct	Total	Pct
Change Passcode	12	92.3%	23	100.0%
Inq Tran Hist	1	7.7%	-	0.0%
GRAND TOTAL	13	100.0%	23	100.0%
Avg Unique Callers Per Month	25		44	
Avg Total Calls Per Month	37		60	
Avg Rolled to Customer Service Per Month	24		43	
Pct Transferred to CSR	64.9%		71.7%	



### **INTERNET STATISTICS**

	Plan Totals			
	4/1/2014 to 6/30/2014		7/1/2014 to 9/30/2014	
Category	Total	Pct	Total	Pct
Account And Certificates Overview	145	42.3%	87	32.6%
Allocation And Asset Allocation	2	0.6%	4	1.5%
Disbursement Summary	10	2.9%	24	9.0%
Address Change	-	0.0%	1	0.4%
Beneficiaries	1	0.3%	2	0.7%
Change Passcode	4	1.2%	4	1.5%
Disbursement Summary	10	2.9%	24	9.0%
Email Address	2	0.6%	1	0.4%
Indic Data	2	0.6%	3	1.1%
Inq Acct Bal	5	1.5%	4	1.5%
Inq Acct Sum	1	0.3%	-	0.0%
Inq Bal Comparison	5	1.5%	6	2.2%
Inq Bal History	13	3.8%	12	4.5%
Inq Bene	4	1.2%	6	2.2%
Ing Fund Overview	2	0.6%	4	1.5%
Ing Fund Prospectus	1	0.3%	2	0.7%
Ing Fund Returns	-	0.0%	4	1.5%
Ing Funds Trnd	-	0.0%	2	0.7%
Inq Per Rate Return	7	2.0%	17	6.4%
Inq Rates	-	0.0%	1	0.4%
Inq Stmt On Demand	1	0.3%	-	0.0%
Inq Tran Hist	113	32.9%	42	15.7%
Inq Uval	1	0.3%	1	0.4%
Inquire Address	8	2.3%	6	2.2%
Order Passcode	-	0.0%	3	1.1%
Registration	6	1.7%	6	2.2%
Transaction Downloads	-	0.0%	1	0.4%
GRAND TOTAL	343	100.0%	267	100.0%
Avg Distinct Visitors Per Month	83		66	
Avg Number of Successful Logins Per Month	206		180	
Average # of Logins per Visitor	2.5		2.7	

# DISCLOSURES

#### Core securities, when offered, are offered through GWFS Equities, Inc. and/or other broker dealers.

GWFS Equities, Inc., Member FINRA/SIPC, is a wholly owned subsidiary of Great-West Life & Annuity Insurance Company. Great-West Financial<sup>®</sup> refers to products and services provided by Great-West Life & Annuity Insurance Company (GWL&A), Corporate Headquarters: Greenwood Village, CO; Great-West Life & Annuity Insurance Company of New York (GWL&A of NY), Home Office: White Plains, NY; and their subsidiaries and affiliates. The trademarks, logos, service marks, and design elements used are owned by GWL&A.

