State of Vermont SDIA Plan



Quarterly Plan Review

For the Period From October 1, 2017 to December 31, 2017

TABLE OF CONTENTS

Executive Summary

Plan Assets

Contributions

Participation

Distributions

Participant Services

Great-West Update

Disclosures

EXECUTIVE SUMMARY

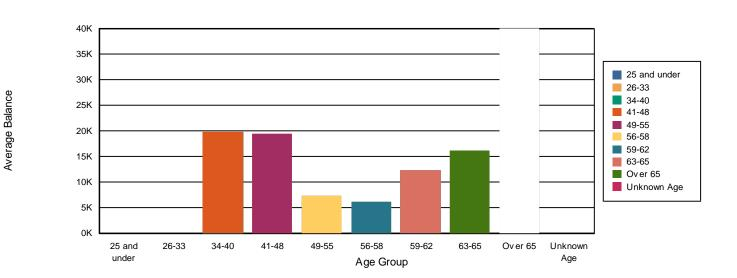
Total Assets

•	Assets at December 31, 2017	\$44.36		
♦	Less assets at September 30, 2017	<u>\$45.96</u>		
♦	Asset change for the quarter	- \$1.60		
	Asset Components			
		ФО ОО		
•	Contributions for the quarter	\$0.00		
♦	◆ Less distributions for the quarter			
♦	Net investment gain for the quarter	\$0.27		
♦	Asset change for the quarter	- \$1.60		

EXECUTIVE SUMMARY

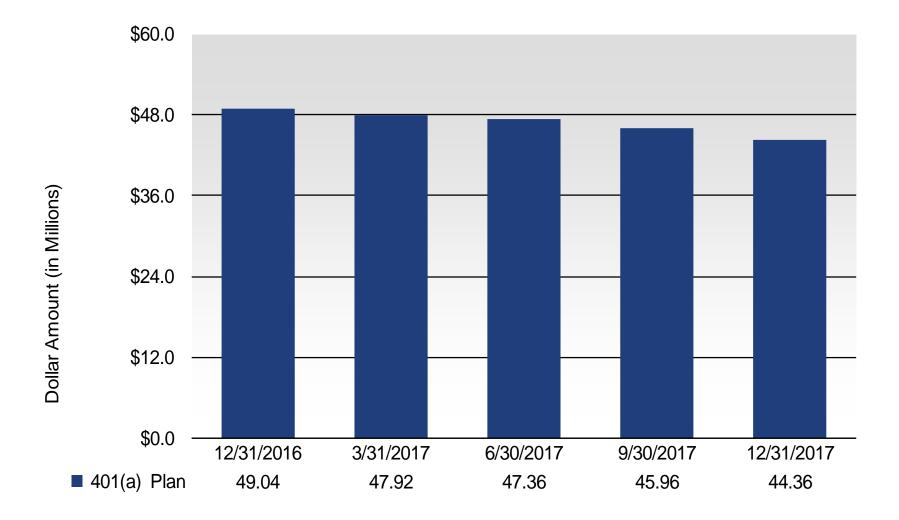
- ◆ Plan assets were at \$44.36 million as of December 31, 2017
- ♦ Plan assets decreased by \$1.60 million (3.5%) from October 1, 2017 to December 31, 2017
- ◆ Contributions were \$0.00 million from October 1, 2017 to December 31, 2017
- ♦ From October 1, 2017 to December 31, 2017 there were 1,265 participants

AVERAGE PARTICIPANT BALANCE BY AGE GROUP

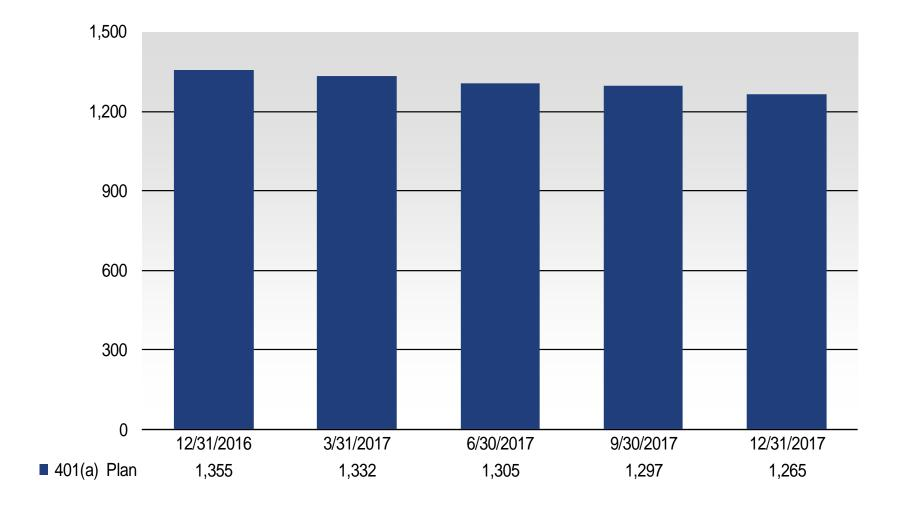


		Participants With		
	Age Group	Balances	Total Balance	Average Balance
	25 and under	0	\$0.00	\$0.00
	26-33	0	\$0.00	\$0.00
	34-40	3	\$59,200.75	\$19,733.58
	41-48	2	\$39,028.98	\$19,514.49
	49-55	6	\$44,147.10	\$7,357.85
	56-58	17	\$105,905.81	\$6,229.75
	59-62	60	\$733,556.35	\$12,225.94
	63-65	106	\$1,719,846.87	\$16,224.97
	Over 65	1,042	\$41,654,799.24	\$39,975.82
	Unknown Age	0	\$0.00	\$0.00
Summary		1,236	\$44,356,485.10	\$35,887.12

ASSET GROWTH



PLAN PARTICIPATION



BENEFIT PAYMENT DISTRIBUTION

Full Withdrawals

Benefit Payment
Death
Retirement
Separation of Service
Total Full Withdrawals:

Partial Withdrawals

Death
Minimum Distribution
Retirement
Separation of Service
Total Partial Withdrawals:

Periodic Payments

Beneficiary Payment
Death
Minimum Distribution
Retirement
Total Periodic Payments:

7/1/201	7/1/2017 to 9/30/2017			10/1/2017 to 12/31/2017		
Amount	Pct	Count	Amount	Pct	Count	
0	0.0%	0	12,684	0.7%	1	
504,624	30.2%	12	211,464	11.3%	10	
441,095	26.4%	20	252,754	13.5%	9	
42,112	2.5%	1	59,460	3.2%	6	
987,832	59.1%	33	536,362	28.7%	26	
29,018	1.7%	5	33,626	1.8%	4	
10,741	0.6%	6	14,516	0.8%	2	
9,868	0.6%	3	46,653	2.5%	6	
1,500	0.1%	1	2,809	0.2%	1	
51,127	3.1%	15	97,604	5.2%	13	
96,130	5.8%	32	108,245	5.8%	40	
36,880	2.2%	10	35,550	1.9%	9	
446,713	26.7%	177	1,020,098	54.6%	396	
51,732	3.1%	38	71,886	3.8%	41	
631,456	37.8%	257	1,235,779	66.1%	486	
1,670,414	100.0%	305	1,869,745	100.0%	525	

DISCLOSURES

Core securities, when offered, are offered through GWFS Equities, Inc. and/or other broker dealers.

GWFS Equities, Inc., Member FINRA/SIPC, is a wholly owned subsidiary of Great-West Life & Annuity Insurance Company. Great-West Financial® refers to products and services provided by Great-West Life & Annuity Insurance Company (GWL&A), Corporate Headquarters: Greenwood Village, CO; Great-West Life & Annuity Insurance Company of New York (GWL&A of NY), Home Office: White Plains, NY; and their subsidiaries and affiliates. The trademarks, logos, service marks, and design elements used are owned by GWL&A.

