

Quarterly Plan Review

State of Vermont SDIA Plan

For the Period From April 1, 2014 to June 30, 2014



TABLE OF CONTENTS

Plan Summary

Plan Assets

Participation

Age Report

Distributions

Participant Services

Disclosures

Fund Returns



PLAN SUMMARY

Total Assets

◆ Assets at June 30, 2014	\$61.45
◆ Less assets at March 31, 2014	<u>\$62.90</u>
◆ Asset change for the quarter	- \$1.45
Asset Components	
◆ Contributions for the quarter	\$0.00
◆ Less distributions for the quarter	-\$1.07
 Net investment loss for the quarter 	<u>- \$0.38</u>
◆ Asset change for the quarter	- \$1.45

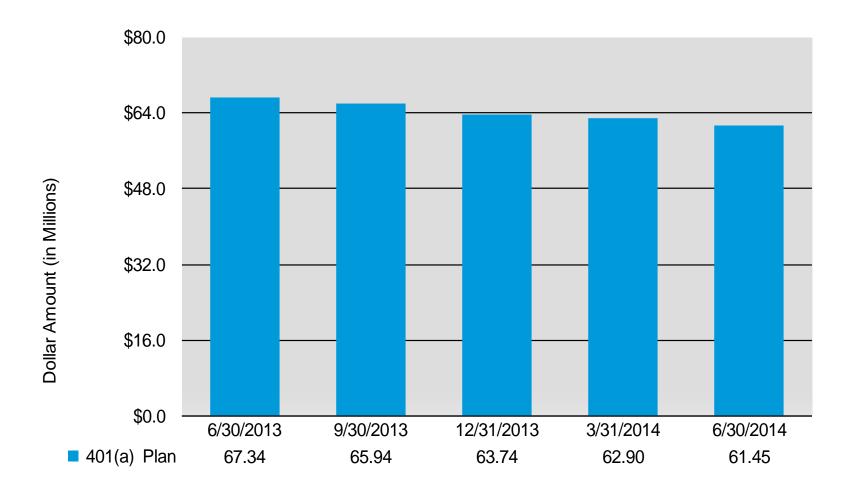


PLAN SUMMARY

- ◆ Plan assets were at \$61.45 million as of June 30, 2014
- ♦ Plan assets decreased by \$1.45 million (2.3%) from April 1, 2014 to June 30, 2014
- ◆ Contributions were \$0.00 million from April 1, 2014 to June 30, 2014
- ♦ From April 1, 2014 to June 30, 2014 there were 1,575 participants

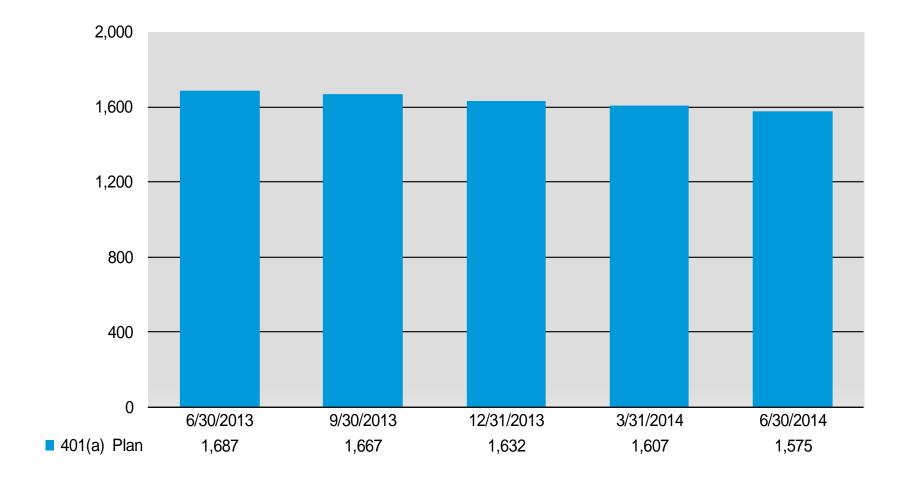


ASSET GROWTH



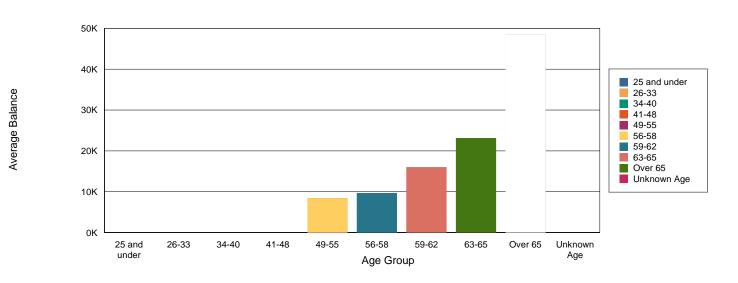


PLAN PARTICIPATION





AVERAGE PARTICIPANT BALANCE BY AGE GROUP



		Participants		Average
	Age Group	With Balances	Total Balance	Balance
	25 and under	0	\$0.00	\$0.00
	26-33	0	\$0.00	\$0.00
	34-40	0	\$0.00	\$0.00
	41-48	0	\$0.00	\$0.00
	49-55	27	\$228,026.92	\$8,445.44
	56-58	51	\$493,799.05	\$9,682.33
	59-62	168	\$2,686,619.33	\$15,991.78
	63-65	189	\$4,379,595.46	\$23,172.46
	Over 65	1,107	\$53,663,313.22	\$48,476.34
	Unknow n Age	0	\$0.00	\$0.00
Summary		1,542	\$61,451,353.98	\$39,851.72



BENEFIT PAYMENT DISTRIBUTION

Full Withdrawals

Benefit Payment
Death
Retirement
Separation of Service
Total Full Withdrawals:

Partial Withdrawals

Death
Minimum Distribution
Retirement
Separation of Service
Total Partial Withdrawals:

Periodic Payments

Beneficiary Payment
Death
Minimum Distribution
Retirement
Total Periodic Payments:

1/1/2014 to 3/31/2014		4/1/2014 to 6/30/2014			
Amount	Pct	Count	Amount	Pct	Count
384	0.0%	1	0	0.0%	0
391,071	31.7%	13	613,520	57.5%	13
163,264	13.2%	6	0	0.0%	0
238,425	19.3%	10	0	0.0%	0
793, 144	64.2%	30	613,520	57.5%	13
67,933	5.5%	8	77,845	7.3%	5
12,362	1.0%	7	8,229	0.8%	7
10,875	0.9%	3	0	0.0%	0
37,956	3.1%	7	122,290	11.5%	15
129, 125	10.5%	25	208,364	19.5%	27
50,212	4.1%	22	38,551	3.6%	21
1,851	0.1%	1	0	0.0%	0
151,666	12.3%	67	109,325	10.2%	79
108,510	8.8%	38	97,285	9.1%	37
312,239	25.3%	128	245,161	23.0%	137
4 004 500	100.001	400	4.00	400.004	4
1,234,508	100.0%	183	1,067,046	100.0%	177



KEYTALK® STATISTICS

	Plan Totals			
	1/1/2014 to 3/31/2014 4/1/2014 to 6/30/2014			6/30/2014
Category	Total	Pct	Total	Pct
Change Passcode	27	93.1%	12	92.3%
Inq Acct Bal	2	6.9%	-	0.0%
Inq Rates	-	0.0%	-	0.0%
Order Passcode	-	0.0%	-	0.0%
Inq Tran Hist	-	0.0%	1	7.7%
Inq Uval	-	0.0%	-	0.0%
Req Pin	-	0.0%	-	0.0%
GRAND TOTAL	29	100.0%	13	100.0%

Avg	Unique Callers Per Month
Avg	Total Calls Per Month
Avg	Rolled to Customer Service Per Month
Pct	Transferred to CSR

50	25
74	37
51	24
68.9%	64.9%



INTERNET STATISTICS

Avg Number of Successful Logins Per Month

Average # of Logins per Visitor

	Plan Totals				
	1/1/2014 to	3/31/2014	4/1/2014 to	4/1/2014 to 6/30/2014	
Category	Total	Pct	Total	Pct	
Account And Certificates Overview	144	31.9%	145	42.3%	
Allocation And Asset Allocation	5	1.1%	2	0.6%	
Disbursement Summary	44	9.8%	10	2.9%	
Address Change	-	0.0%	-	0.0%	
Beneficiaries	4	0.9%	1	0.3%	
Change Passcode	3	0.7%	4	1.2%	
Disbursement Summary	44	9.8%	10	2.9%	
Email Address	4	0.9%	2	0.6%	
Indic Data	5	1.1%	2	0.6%	
Inq Acct Bal	5	1.1%	5	1.5%	
Inq Acct Sum	1	0.2%	1	0.3%	
Inq Asset Alloc Comparison	1	0.2%	-	0.0%	
Inq Bal Comparison	6	1.3%	5	1.5%	
Inq Bal History	13	2.9%	13	3.8%	
Inq Bene	23	5.1%	4	1.2%	
Inq Elec Stmts	1	0.2%	-	0.0%	
Inq Fund Overview	1	0.2%	2	0.6%	
Inq Fund Prospectus	1	0.2%	1	0.3%	
Inq Fund Returns	1	0.2%	-	0.0%	
Inq Funds Trnd	-	0.0%	-	0.0%	
Inq O/L Forms	-	0.0%	-	0.0%	
Inq Online Prospectus	-	0.0%	-	0.0%	
Inq Per Rate Return	11	2.4%	7	2.0%	
Inq Rates	1	0.2%	-	0.0%	
Inq Stmt On Demand	-	0.0%	1	0.3%	
Inq Tran Hist	108	23.9%	113	32.9%	
Inq Trfs - Comp/Pend/Perd	1	0.2%	-	0.0%	
Inq Uval	1	0.2%	1	0.3%	
Inquire Address	13	2.9%	8	2.3%	
Order Passcode	-	0.0%	-	0.0%	
Registration	10	2.2%	6	1.7%	
Transaction Downloads	-	0.0%	-	0.0%	
GRAND TOTAL	451	100.0%	343	100.0%	
Avg Distinct Visitors Per Month	115		83		

232

2.0

206

2.5



DISCLOSURES

Core securities, when offered, are offered through GWFS Equities, Inc. and/or other broker dealers.

GWFS Equities, Inc., Member FINRA/SIPC, is a wholly owned subsidiary of Great-West Life & Annuity Insurance Company. Great-West Financial® refers to products and services provided by Great-West Life & Annuity Insurance Company (GWL&A), Corporate Headquarters: Greenwood Village, CO; Great-West Life & Annuity Insurance Company of New York (GWL&A of NY), Home Office: White Plains, NY; and their subsidiaries and affiliates. The trademarks, logos, service marks, and design elements used are owned by GWL&A.

