

# **Quarterly Plan Review**

#### State of Vermont SDIA Plan

For the Period From October 1, 2014 to December 31, 2014



### TABLE OF CONTENTS

**Executive Summary** 

Plan Assets

Contributions

**Participation** 

**Distributions** 

Participant Services

**Great-West Update** 

**Disclosures** 



# **EXECUTIVE SUMMARY**

#### **Total Assets**

<ul> <li>◆ Assets at December 31, 2014</li> <li>◆ Less assets at September 30, 2014</li> <li>◆ Asset change for the quarter</li> </ul>	\$58.54 <u>\$60.26</u> - \$1.72
Asset Components	
◆ Contributions for the quarter	\$0.00
◆ Less distributions for the quarter	-\$2.07
◆ Net investment gain for the quarter	<u>\$0.35</u>
◆ Asset change for the quarter	- \$1.72

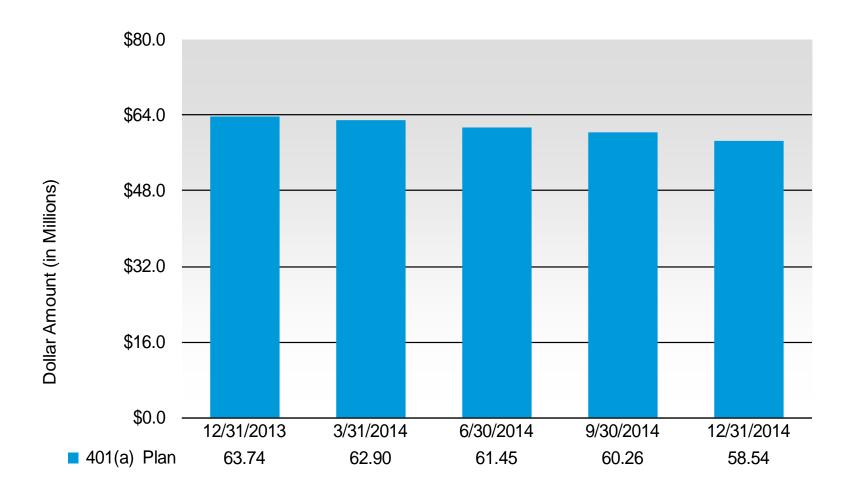


#### **EXECUTIVE SUMMARY**

- ◆ Plan assets were at \$58.54 million as of December 31, 2014
- ♦ Plan assets decreased by \$1.72 million (2.9%) from October 1, 2014 to December 31, 2014
- ◆ Contributions were \$0.00 million from October 1, 2014 to December 31, 2014
- ◆ From October 1, 2014 to December 31, 2014 there were 1,521 participants



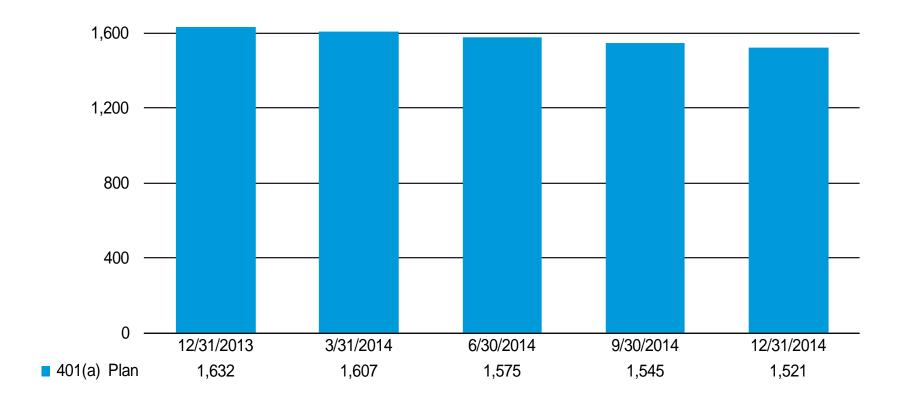
# **ASSET GROWTH**





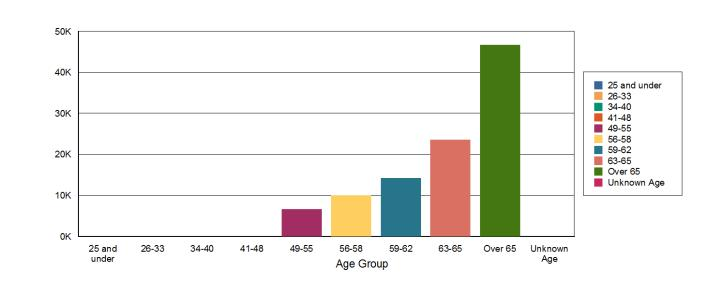
# PLAN PARTICIPATION

2,000





### AVERAGE PARTICIPANT BALANCE BY AGE GROUP



		Participants Participants		
	Age Group	With Balances	Total Balance	Balance
	25 and under	0	\$0.00	\$0.00
	26-33	0	\$0.00	\$0.00
	34-40	0	\$0.00	\$0.00
	41-48	0	\$0.00	\$0.00
	49-55	19	\$126,519.56	\$6,658.92
	56-58	42	\$418,602.76	\$9,966.73
	59-62	152	\$2,158,609.53	\$14,201.38
	63-65	191	\$4,501,142.32	\$23,566.19
	Over 65	1,100	\$51,336,938.21	\$46,669.94
	Unknow n Age	0	\$0.00	\$0.00
Summary		1,504	\$58,541,812.38	\$38,924.08



Average Balance

### BENEFIT PAYMENT DISTRIBUTION

#### **Full Withdrawals**

Benefit Payment
Death
Retirement
Separation of Service
Total Full Withdrawals:

#### **Partial Withdrawals**

Death
Minimum Distribution
Separation of Service
Total Partial Withdrawals:

#### Periodic Payments

Beneficiary Payment Death Minimum Distribution Retirement

Total Periodic Payments:

7/1/2014 to 9/30/2014			10/1/2014 to 12/31/2014			
Amount	Pct	Count	Amount	Pct	Count	
	•					
10,153	0.6%	1	0	0.0%	0	
57,890	3.6%	4	235,534	11.4%	7	
19,880	1.2%	1	2,813	0.1%	3	
597,840	37.3%	16	160,046	7.7%	0	
685,762	42.8%	22	398,393	19.2%	10	
36,287	2.3%	3	7,209	0.3%	2	
18,982	1.2%	7	28,235	1.4%	13	
55,377	3.5%	11	180,452	8.7%	16	
110,646	6.9%	21	215,897	10.4%	31	
70.700	<b>5</b> 00/	20	444.000	<b>7</b> 00/		
79,703	5.0%	29	144,938	7.0%	38	
18,252	1.1%	4	18,754	0.9%	7	
607,698	37.9%	198	1,165,103	56.2%	413	
99,956	6.2%	38	130,735	6.3%	44	
805,609	50.3%	269	1,459,530	70.4%	502	
1,602,017	100.0%	312	2,073,820	100.0%	543	



# KEYTALK® STATISTICS

	Plan Totals			
	7/1/2014 to 9/30/2014		10/1/2014 to 12/31/2014	
Category	Total	Pct	Total	Pct
Change Passcode	23	100.0%	13	100.0%
GRAND TOTAL	23	100.0%	13	100.0%
Avg Unique Callers Per Month	44		29	
Avg Total Calls Per Month	60		38	
Avg Rolled to Customer Service Per Month	43		25	
Pct Transferred to CSR	71.7%		65.8%	



# INTERNET STATISTICS

Avg Number of Successful Logins Per Month

Average # of Logins per Visitor

	Plan Totals			
	7/1/2014 to	9/30/2014	10/1/2014 to 12/31/2014	
Category	Total	Pct	Total	Pct
Account And Certificates Overview	87	32.6%	26	17.8%
Allocation And Asset Allocation	4	1.5%	6	4.1%
Disbursement Summary	24	9.0%	22	15.1%
Address Change	1	0.4%	1	0.7%
Beneficiaries	2	0.7%	1	0.7%
Change Passcode	4	1.5%	5	3.4%
Disbursement Summary	24	9.0%	22	15.1%
Email Address	1	0.4%	3	2.1%
Indic Data	3	1.1%	2	1.4%
Inq Acct Bal	4	1.5%	2	1.4%
Inq Bal Comparison	6	2.2%	5	3.4%
Inq Bal History	12	4.5%	12	8.2%
Inq Bene	6	2.2%	6	4.1%
Inq Fund Overview	4	1.5%	1	0.7%
Inq Fund Prospectus	2	0.7%	1	0.7%
Inq Fund Returns	4	1.5%	1	0.7%
Inq Funds Trnd	2	0.7%	-	0.0%
Inq Per Rate Return	17	6.4%	6	4.1%
Inq Rates	1	0.4%	-	0.0%
Inq Tran Hist	42	15.7%	7	4.8%
Inq Uval	1	0.4%	-	0.0%
Inquire Address	6	2.2%	10	6.8%
Order Passcode	3	1.1%	2	1.4%
Registration	6	2.2%	5	3.4%
Transaction Downloads	1	0.4%	-	0.0%
GRAND TOTAL	267	100.0%	146	100.0%
Avg Distinct Visitors Per Month	66		51	

180

2.7

142

2.8



#### **DISCLOSURES**

Core securities, when offered, are offered through GWFS Equities, Inc. and/or other broker dealers.

GWFS Equities, Inc., Member FINRA/SIPC, is a wholly owned subsidiary of Great-West Life & Annuity Insurance Company. Great-West Financial® refers to products and services provided by Great-West Life & Annuity Insurance Company (GWL&A), Corporate Headquarters: Greenwood Village, CO; Great-West Life & Annuity Insurance Company of New York (GWL&A of NY), Home Office: White Plains, NY; and their subsidiaries and affiliates. The trademarks, logos, service marks, and design elements used are owned by GWL&A.

