State of Vermont SDIA Plan



Quarterly Plan Review

For the Period From January 1, 2018 to January 31, 2018

TABLE OF CONTENTS

Executive Summary

Plan Assets

Contributions

Participation

Distributions

Participant Services

Great-West Update

Disclosures

EXECUTIVE SUMMARY

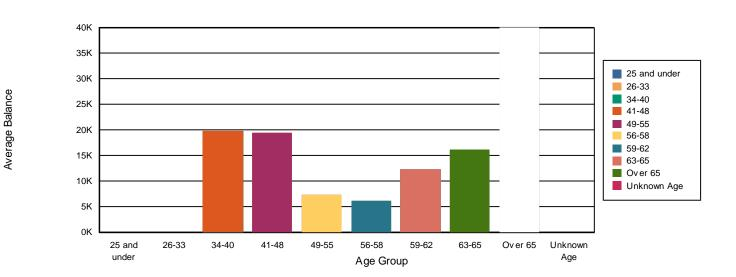
Total Assets

◆ Assets at January 31, 2018	\$43.97
◆ Less assets at December 31, 2017	<u>\$44.36</u>
◆ Asset change for the quarter	- \$0.39
Asset Components	
Asset Components	
 Contributions for the quarter 	\$0.00
◆ Less distributions for the quarter	-\$0.47
 Net investment gain for the quarter 	<u>\$0.08</u>
◆ Asset change for the quarter	- \$0.39

EXECUTIVE SUMMARY

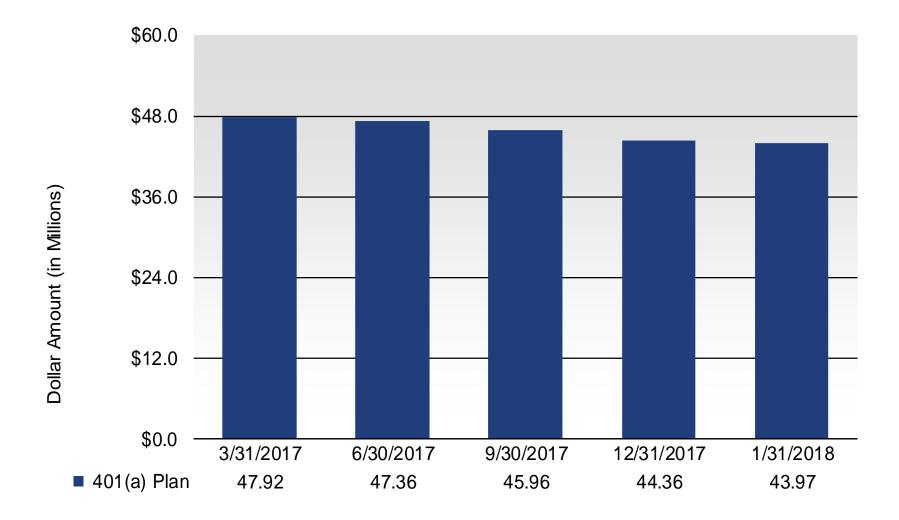
- ◆ Plan assets were at \$43.97 million as of January 31, 2018
- ♦ Plan assets decreased by \$0.39 million (0.9%) from January 1, 2018 to January 31, 2018
- ◆ Contributions were \$0.00 million from January 1, 2018 to January 31, 2018
- ♦ From January 1, 2018 to January 31, 2018 there were 1,242 participants

AVERAGE PARTICIPANT BALANCE BY AGE GROUP

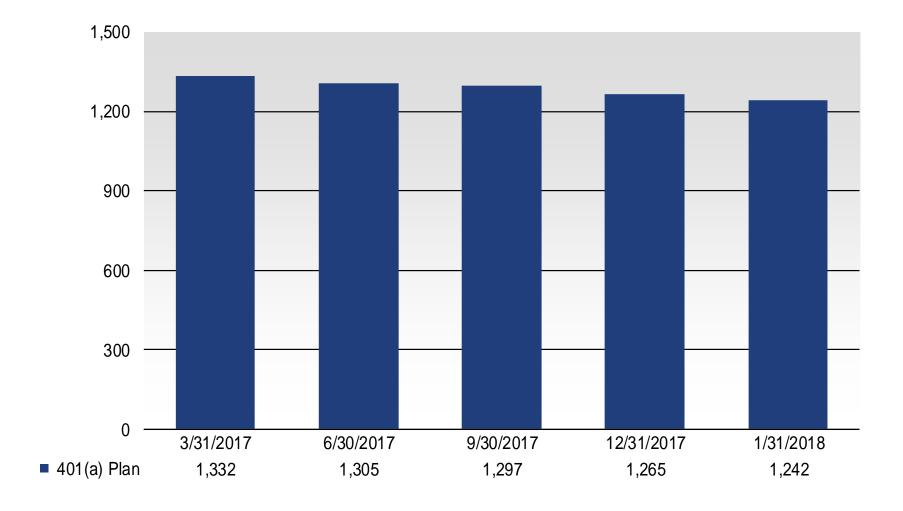


		Participants With		
	Age Group	Balances	Total Balance	Average Balance
	25 and under	0	\$0.00	\$0.00
	26-33	0	\$0.00	\$0.00
	34-40	3	\$59,310.82	\$19,770.27
	41-48	2	\$39,101.55	\$19,550.78
	49-55	4	\$32,143.49	\$8,035.87
	56-58	18	\$184,599.68	\$10,255.54
	59-62	46	\$528,719.39	\$11,493.90
	63-65	90	\$1,289,296.50	\$14,325.52
	Over 65	1,065	\$41,837,842.12	\$39,284.36
	Unknown Age	0	\$0.00	\$0.00
Summary		1,228	\$43,971,013.55	\$35,807.01

ASSET GROWTH



PLAN PARTICIPATION



BENEFIT PAYMENT DISTRIBUTION

Full Withdrawals

Benefit Payment
Death
Retirement
Separation of Service
Total Full Withdrawals:

Partial Withdrawals

Death
Minimum Distribution
Retirement
Separation of Service
Total Partial Withdrawals:

Periodic Payments

Beneficiary Payment
Death
Minimum Distribution
Retirement
Total Periodic Payments:

10/1/2017 to 12/31/2017			1/1/2018 to 1/31/2018		
Amount	Pct	Count	Amount	Pct	Count
12,684	0.7%	1	1,873	0.4%	1
211,464	11.3%	10	244,735	52.2%	9
252,754	13.5%	9	8,480	1.8%	2
59,460	3.2%	6	0	0.0%	0
536,362	28.7%	26	255,088	<i>54.5%</i>	12
33,626	1.8%	4	2,872	0.6%	2
14,516	0.8%	2	18,686	4.0%	7
46,653	2.5%	6	59,986	12.8%	3
2,809	0.2%	1	350	0.1%	1
97,604	5.2%	13	81,894	17.5%	13
108,245	5.8%	40	13,877	3.0%	14
35,550	1.9%	9	7,457	1.6%	4
1,019,214	54.5%	395	61,855	13.2%	27
71,886	3.8%	41	48,265	10.3%	33
1,234,895	66.1%	485	131,454	28.1%	78
1,868,861	100.0%	524	468,436	100.0%	103

DISCLOSURES

Core securities, when offered, are offered through GWFS Equities, Inc. and/or other broker dealers.

GWFS Equities, Inc., Member FINRA/SIPC, is a wholly owned subsidiary of Great-West Life & Annuity Insurance Company. Great-West Financial® refers to products and services provided by Great-West Life & Annuity Insurance Company (GWL&A), Corporate Headquarters: Greenwood Village, CO; Great-West Life & Annuity Insurance Company of New York (GWL&A of NY), Home Office: White Plains, NY; and their subsidiaries and affiliates. The trademarks, logos, service marks, and design elements used are owned by GWL&A.

