State of Vermont SDIA Plan



Quarterly Plan Review

For the Period From October 1, 2015 to December 31, 2015

TABLE OF CONTENTS

Executive Summary

Plan Assets

Contributions

Participation

Distributions

Participant Services

Great-West Update

Disclosures



EXECUTIVE SUMMARY

Total Assets

♦ Assets at December 31, 2015	\$53.75			
♦ Less assets at September 30, 2015	\$55.52			
◆ Asset change for the quarter	- \$1.77			
Asset Components				
◆ Contributions for the quarter	\$0.00			
 Less distributions for the quarter 	-\$2.11			
 Net investment gain for the quarter 	\$0.34			
 Asset change for the quarter 	- \$1.77			

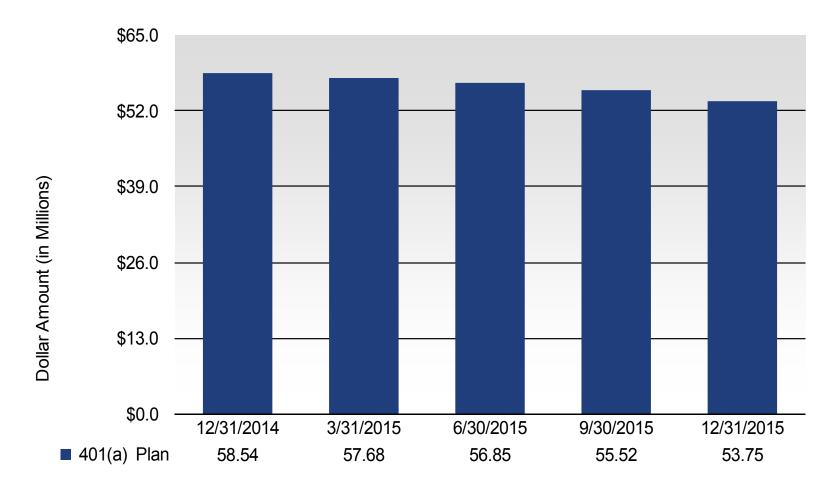


EXECUTIVE SUMMARY

- ♦ Plan assets were at \$53.75 million as of December 31, 2015
- ♦ Plan assets decreased by \$1.77 million (3.2%) from October 1, 2015 to December 31, 2015
- ♦ Contributions were \$0.00 million from October 1, 2015 to December 31, 2015
- ♦ From October 1, 2015 to December 31, 2015 there were 1,420 participants

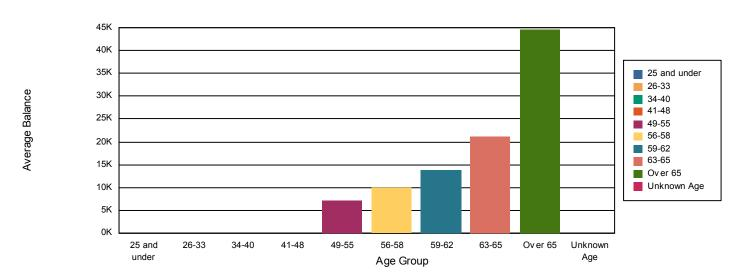


ASSET GROWTH





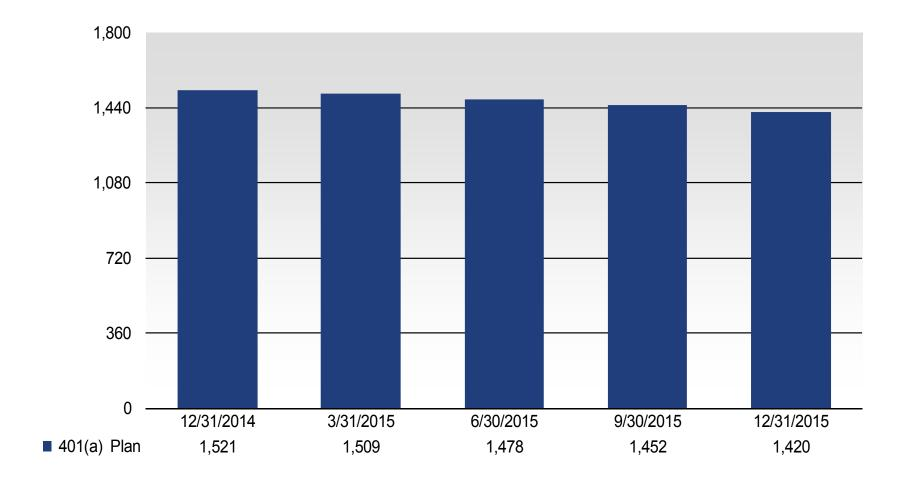
AVERAGE PARTICIPANT BALANCE BY AGE GROUP



		Participants With		
	Age Group	Balances	Total Balance	Average Balance
	25 and under	0	\$0.00	\$0.00
	26-33	0	\$0.00	\$0.00
	34-40	0	\$0.00	\$0.00
	41-48	0	\$0.00	\$0.00
	49-55	16	\$113,578.05	\$7,098.63
	56-58	28	\$277,093.76	\$9,896.21
	59-62	108	\$1,484,121.46	\$13,741.87
	63-65	160	\$3,391,625.16	\$21,197.66
	Over 65	1,087	\$48,479,932.24	\$44,599.75
	Unknown Age	0	\$0.00	\$0.00
Summary		1,399	\$53,746,350.67	\$38,417.69



PLAN PARTICIPATION





BENEFIT PAYMENT DISTRIBUTION

Full Withdrawals

Benefit Payment
Death
Retirement
Separation of Service
Total Full Withdrawals:

Partial Withdrawals

Death
Minimum Distribution
Retirement
Separation of Service
Total Partial Withdrawals:

Periodic Payments

Beneficiary Payment
Death
Minimum Distribution
Retirement

Total Periodic Payments:

7/1/2015 to 9/30/2015		10/1/2015 to 12/31/2015			
Amount	Pct	Count	Amount	Pct	Count
0	0.0%	0	23	0.0%	1
163,215	10.0%	8	233,370	11.1%	7
140,463	8.6%	6	169,597	8.0%	4
485,398	29.6%	18	202,226	9.6%	7
789,076	48.1%	32	605,215	28.7%	19
15,279	0.9%	3	47,930	2.3%	6
11,534	0.7%	6	11,500	0.5%	5
20,843	1.3%	2	32,503	1.5%	5
70,119	4.3%	12	13,971	0.7%	3
117,775	7.2%	23	105,904	5.0%	19
106,943	6.5%	31	141,705	6.7%	38
25,867	1.6%	7	25,021	1.2%	10
521,143	31.8%	187	1,130,185	53.6%	411
78,998	4.8%	40	101,309	4.8%	44
732,952	44.7%	265	1,398,220	66.3%	503
1,639,803	100.0%	320	2,109,339	100.0%	541



KEYTALK® STATISTICS

	Plan Totals			
	7/1/2015 to 9/30/2015		10/1/2015 to 12/31/201	
Category	Total	Pct	Total	Pct
Change Passcode	21	100.0%	15	93.8%
Inq Tran Hist	-	0.0%	1	6.3%
GRAND TOTAL	21	100.0%	16	100.0%
Avg Unique Callers Per Month	40		28	
Avg Total Calls Per Month	60		41	
Avg Rolled to Customer Service Per Month	45		27	
Pct Transferred to CSR	75.0%		65.9%	



INTERNET STATISTICS

	Plan Totals			
	7/1/2015 to	9/30/2015	10/1/2015 to 12/31/2015	
Category	Total	Pct	Total	Pct
Account And Certificates Overview	27	19.3%	17	14.0%
Allocation And Asset Allocation	2	1.4%	3	2.5%
Disbursement Summary	21	15.0%	22	18.2%
Address Change	1	0.7%	-	0.0%
Beneficiaries	2	1.4%	1	0.8%
Change Passcode	4	2.9%	5	4.1%
Disbursement Summary	21	15.0%	22	18.2%
Email Address	8	5.7%	6	5.0%
Indic Data	2	1.4%	2	1.7%
Inq Acct Bal	4	2.9%	4	3.3%
Inq Asset Alloc Comparison	1	0.7%	-	0.0%
Inq Bal Comparison	6	4.3%	-	0.0%
Inq Bal History	6	4.3%	5	4.1%
Inq Bene	7	5.0%	5	4.1%
Inq Fund Overview	4	2.9%	1	0.8%
Inq Fund Prospectus	1	0.7%	-	0.0%
Inq Fund Returns	3	2.1%	-	0.0%
Inq Per Rate Return	1	0.7%	6	5.0%
Inq Rates	1	0.7%	-	0.0%
Inq Tran Hist	7	5.0%	11	9.1%
Inquire Address	7	5.0%	4	3.3%
Order Passcode	1	0.7%	3	2.5%
Registration	3	2.1%	3	2.5%
Transaction Downloads	-	0.0%	1	0.8%
GRAND TOTAL	140	100.0%	121	100.0%
Avg Distinct Visitors Per Month	43		40	
Avg Number of Successful Logins Per Month	94		96	
Average # of Logins per Visitor	2.2		2.4	



DISCLOSURES

Core securities, when offered, are offered through GWFS Equities, Inc. and/or other broker dealers.

GWFS Equities, Inc., Member FINRA/SIPC, is a wholly owned subsidiary of Great-West Life & Annuity Insurance Company. Great-West Financial® refers to products and services provided by Great-West Life & Annuity Insurance Company (GWL&A), Corporate Headquarters: Greenwood Village, CO; Great-West Life & Annuity Insurance Company of New York (GWL&A of NY), Home Office: White Plains, NY; and their subsidiaries and affiliates. The trademarks, logos, service marks, and design elements used are owned by GWL&A.

