State of Vermont SDIA Plan



Quarterly Plan Review

For the Period From April 1, 2016 to June 30, 2016

TABLE OF CONTENTS

Executive Summary

Plan Assets

Contributions

Participation

Distributions

Participant Services

Great-West Update

Disclosures



EXECUTIVE SUMMARY

Total Assets

◆ Assets at June 30, 2016	\$52.72								
◆ Less assets at March 31, 2016	<u>\$53.03</u>								
 Asset change for the quarter 	- \$0.31								
Asset Components									
◆ Contributions for the quarter	\$0.00								
 Less distributions for the quarter 	-\$0.66								
 Net investment gain for the quarter 	<u>\$0.35</u>								
◆ Asset change for the quarter	- \$0.31								

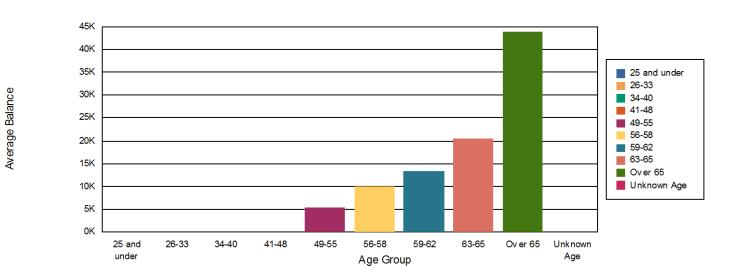


EXECUTIVE SUMMARY

- ◆ Plan assets were at \$52.72 million as of June 30, 2016
- ♦ Plan assets decreased by \$0.31 million (0.6%) from April 1, 2016 to June 30, 2016
- ♦ Contributions were \$0.00 million from April 1, 2016 to June 30, 2016
- ◆ From April 1, 2016 to June 30, 2016 there were 1,394 participants



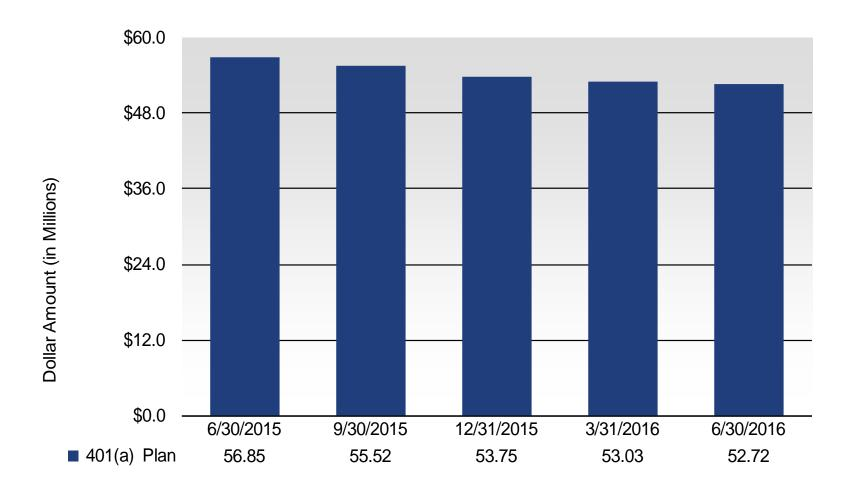
AVERAGE PARTICIPANT BALANCE BY AGE GROUP



		Participants With		
Age	e Group	Balances	Total Balance	Average Balance
25 a	nd under	0	\$0.00	\$0.00
26-3	3	0	\$0.00	\$0.00
34-4	.0	0	\$0.00	\$0.00
41-4	8	0	\$0.00	\$0.00
49-5	5	12	\$65,553.92	\$5,462.83
56-5	8	24	\$240,322.45	\$10,013.44
59-6	2	98	\$1,313,170.79	\$13,399.70
63-6	5	149	\$3,067,325.44	\$20,586.08
Ove	r 65	1,092	\$48,035,694.65	\$43,988.73
Unk	nown Age	0	\$0.00	\$0.00
Summary		1,375	\$52,722,067.25	\$38,343.32

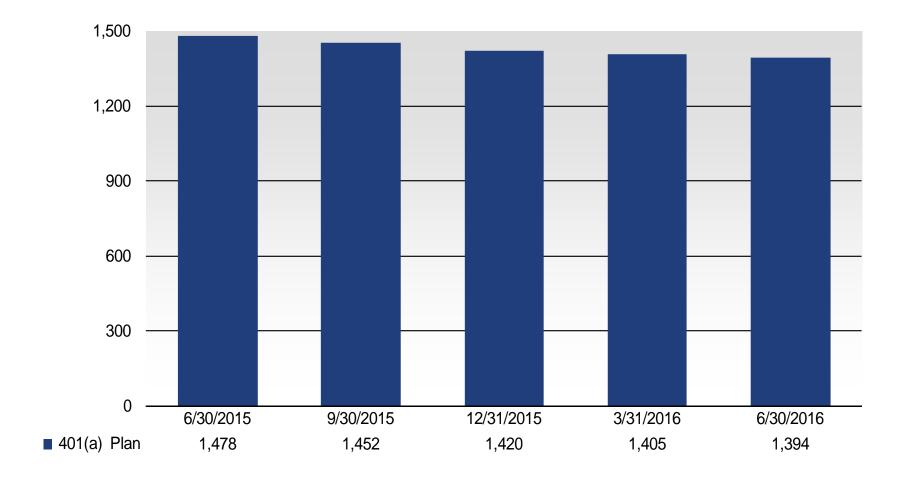


ASSET GROWTH





PLAN PARTICIPATION





BENEFIT PAYMENT DISTRIBUTION

Full Withdrawals

Benefit Payment
Death
Retirement
Separation of Service
Total Full Withdrawals:

Benefit Payment

Partial Withdrawals

Death
Minimum Distribution
Retirement
Separation of Service
Total Partial Withdrawals:

Periodic Payments

Beneficiary Payment
Death
Minimum Distribution
Retirement
Total Periodic Payments:

1/1/201	6 to 3/31/20	016	4/1/2016 to 6/30/2016							
Amount	Pct	Count	Amount	Pct	Count					
0	0.0%	0	6,600	1.0%	1					
294,503	29.1%	6	23,567	3.6%	1					
25,648	2.5%	2	154,498	23.5%	9					
207,144	20.5%	4	83,817	12.8%	5					
527,295	52.2%	12	268,482	40.9%	16					
2,594	0.3%	3	1,500	0.2%	1					
68,508	6.8%	4	45,224	6.9%	5					
9,203	0.9%	4	1,776	0.3%	3					
79,548	7.9%	2	53,540	8.1%	4					
22,486	2.2%	3	45,271	6.9%	6					
182,338	18.0%	16	147,310	22.4%	19					
34,283	3.4%	22	48,299	7.4%	23					
11,842	1.2%	6	6,865	1.0%	3					
160,274	15.9%	84	110,077	16.8%	92					
94,525	9.4%	40	76,028	11.6%	37					
300,924	29.8%	152	241,269	36.7%	155					
1,010,557	100.0%	180	657,061	100.0%	190					



KEYTALK® STATISTICS

	Plan Totals										
	1/1/2016 to	1/1/2016 to 3/31/2016									
Category	Total	Pct	Total	Pct							
Change Passcode	23	100.0%	13	86.7%							
Inq Acct Bal	-	0.0%	2	13.3%							
Inq Rates	-	0.0%	-	0.0%							
Order Passcode	-	0.0%	-	0.0%							
Inq Tran Hist	-	0.0%	-	0.0%							
Inq Uval	-	0.0%	-	0.0%							
Req Pin	-	0.0%	-	0.0%							
GRAND TOTAL	23	100.0%	15	100.0%							

Avg	Unique Callers Per Month
Avg	Total Calls Per Month
Avg	Rolled to Customer Service Per Month
Pct	Transferred to CSR

34	27
48	38
34	23
70.8%	60.5%



INTERNET STATISTICS

	Plan Totals							
	1/1/2016 to	3/31/2016	4/1/2016 to 6/30/2016					
Category	Total	Pct	Total	Pct				
Account And Certificates Overview	20	13.9%	21	19.6%				
Allocation And Asset Allocation	2	1.4%	2	1.9%				
Disbursement Summary	29	20.1%	17	15.9%				
Address Change	1	0.7%	-	0.0%				
Beneficiaries	2	1.4%	1	0.9%				
Change Passcode	7	4.9%	4	3.7%				
Disbursement Summary	29	20.1%	17	15.9%				
Email Address	11	7.6%	7	6.5%				
Indic Data	3	2.1%	2	1.9%				
Inq Acct Bal	1	0.7%	2	1.9%				
Inq Acct Sum	-	0.0%	-	0.0%				
Inq Asset Alloc Comparison	-	0.0%	-	0.0%				
Inq Bal Comparison	3	2.1%	2	1.9%				
Inq Bal History	5	3.5%	4	3.7%				
Inq Bene	5	3.5%	5	4.7%				
Inq Elec Stmts	-	0.0%	-	0.0%				
Inq Fund Overview	-	0.0%	-	0.0%				
Inq Fund Prospectus	-	0.0%	-	0.0%				
Inq Fund Returns	1	0.7%	-	0.0%				
Inq Funds Trnd	-	0.0%	-	0.0%				
Inq O/L Forms	-	0.0%	-	0.0%				
Inq Online Prospectus	-	0.0%	-	0.0%				
Inq Per Rate Return	4	2.8%	3	2.8%				
Inq Rates	1	0.7%	-	0.0%				
Inq Stmt On Demand	-	0.0%	-	0.0%				
Inq Tran Hist	5	3.5%	2	1.9%				
Inq Trfs - Comp/Pend/Perd	-	0.0%	-	0.0%				
Inq Uval	1	0.7%	-	0.0%				
Inquire Address	7	4.9%	11	10.3%				
Order Passcode	1	0.7%	3	2.8%				
Registration	3	2.1%	4	3.7%				
Transaction Downloads	3	2.1%	-	0.0%				
GRAND TOTAL	144	100.0%	107	100.0%				

Avg Distinct Visitors Per Month Avg Number of Successful Logins Per Month Average # of Logins per Visitor

48	41
120	92
2.5	2.2



DISCLOSURES

Core securities, when offered, are offered through GWFS Equities, Inc. and/or other broker dealers.

GWFS Equities, Inc., Member FINRA/SIPC, is a wholly owned subsidiary of Great-West Life & Annuity Insurance Company. Great-West Financial® refers to products and services provided by Great-West Life & Annuity Insurance Company (GWL&A), Corporate Headquarters: Greenwood Village, CO; Great-West Life & Annuity Insurance Company of New York (GWL&A of NY), Home Office: White Plains, NY; and their subsidiaries and affiliates. The trademarks, logos, service marks, and design elements used are owned by GWL&A.



State of Vermont Single Deposit Investment Account 401(a) Plan - 98970-01 Non-Standardized Investment Performance as of 06/30/2016



Current performance may be lower or higher than performance data shown. Performance data quoted represents past performance and is not a guarantee or prediction of future results. For performance data current to the most recent month-end, please visit www.vermont457.com.

For additional fund information, please refer to the Fund Fact Sheet or Prospectus.

				Returns	Returns as of Month Ending 06/30/2016				Returns as of Quarter Ending 06/30/2016						Calendar Year Retur			
INVESTMENT OPTION	Ticker	Gross/Net Expense Ratio	Inception Date	1 Month YTD				10 Year/ Since Inception	3 Month					2015	2014	2013		
Fixed																		
State of Vermont SDIA Fund	N/A	0.16 / 0.16	09-30-2005	0.18 1.09	2.27	2.44	2.76	3.54	0.54	2.27	2.44	2.76	3.54	2.35	2.50	2.74		

These returns and fund operating expenses are expressed as percentages. 3, 5 and 10 Year/Since Inception returns shown are annualized. For 10 Year/Since Inception, if the fund was not in existence for 10 years, returns shown are since inception. If the fund is less than one year old, returns are not annualized.

Funds may impose redemption fees and/or transfer restrictions if assets are held for less than the published holding period. For more information, see the fund's prospectus and/or disclosure documents.

Securities, when offered, are offered through GWFS Equities, Inc., a wholly owned subsidiary of Great-West Life & Annuity Insurance Company. GWFS Equities, Inc., or one or more of its affiliates, may receive a fee from the investment option provider for providing certain recordkeeping, distribution, and administrative services.

Empower Retirement(TM) refers to the products and services offered in the retirement markets by Great-West Life & Annuity Insurance Company (GWL&A), Corporate Headquarters: Greenwood Village, CO; Great-West Life & Annuity Insurance Company of New York, Home Office: White Plains, NY; and their subsidiaries and affiliates. The trademarks, logos, service marks, and design elements used are owned by GWL&A.

Expense ratios provided are the Funds' total annual operating expense ratios, gross of any fee waivers or expense reimbursement.

State of Vermont Single Deposit Investment Account 401(a) Plan - 98970-01 Investment Performance as of 06/30/2016



Current performance may be lower or higher than performance data shown. Performance data quoted represents past performance and is not a guarantee or prediction of future results. For performance data current to the most recent month-end, please visit www.vermont457.com.

For additional fund information, please refer to the Fund Fact Sheet or Prospectus.

			Returns as of Month Ending 06/30/2016 Returns as of Quarter Ending 06/30/2016							Calenda	ar Year	Returns				
INVESTMENT OPTION	Ticker	Gross/Net Expense Ratio	Inception Date					10 Year/ Since Inception					10 Year/ Since Inception	2015	2014	2013
Fixed																
State of Vermont SDIA Fund	N/A	0.16 / 0.16	09-30-2005	0.18 1.09	2.27	2.44	2.76	3.54	0.54	2.27	2.44	2.76	3.54	2.35	2.50	2.74

These returns and fund operating expenses are expressed as percentages. 3, 5 and 10 Year/Since Inception returns shown are annualized. For 10 Year/Since Inception, if the fund was not in existence for 10 years, returns shown are since inception. If the fund is less than one year old, returns are not annualized.

Funds may impose redemption fees and/or transfer restrictions if assets are held for less than the published holding period. For more information, see the fund's prospectus and/or disclosure documents.

Securities, when offered, are offered through GWFS Equities, Inc., a wholly owned subsidiary of Great-West Life & Annuity Insurance Company. GWFS Equities, Inc., or one or more of its affiliates, may receive a fee from the investment option provider for providing certain recordkeeping, distribution, and administrative services.

Empower Retirement(TM) refers to the products and services offered in the retirement markets by Great-West Life & Annuity Insurance Company (GWL&A), Corporate Headquarters: Greenwood Village, CO; Great-West Life & Annuity Insurance Company of New York, Home Office: White Plains, NY; and their subsidiaries and affiliates. The trademarks, logos, service marks, and design elements used are owned by GWL&A.

Expense ratios provided are the Funds' total annual operating expense ratios, gross of any fee waivers or expense reimbursement.