

PLAN REVIEW



State of Vermont SDIA Plan

For the Period From October 1, 2013 to December 31, 2013

TABLE OF CONTENTS



Plan Summary

Plan Assets

Participation

Distributions

Participant Services

Disclosures

PLAN SUMMARY



Total Assets

◆ Assets at December 31, 2013	\$63.74
♦ Less assets at September 30, 2013	<u>\$65.94</u>
 Asset change for the quarter 	- \$2.20
Asset Components	<u>s</u>
◆ Contributions for the quarter	\$0.00
◆ Less distributions for the quarter	-\$2.34
 Net investment gain for the quarter 	<u>\$0.14</u>
◆ Asset change for the quarter	- \$2.20

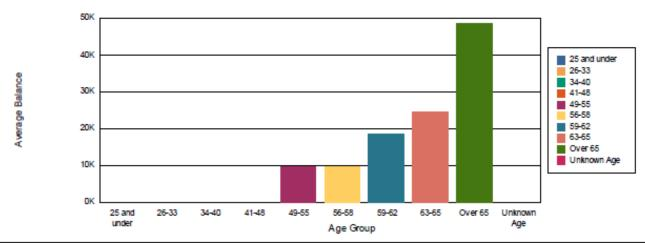
PLAN SUMMARY



- ♦ Plan assets were at \$63.74 million as of December 31, 2013
- ♦ Plan assets decreased by \$2.20 million (3.3%) from October 1, 2013 to December 31, 2013
- ♦ Contributions were \$0.00 million from October 1, 2013 to December 31, 2013
- ♦ From October 1, 2013 to December 31, 2013 there were 1,632 participants

Average Participant Balance by Age Group

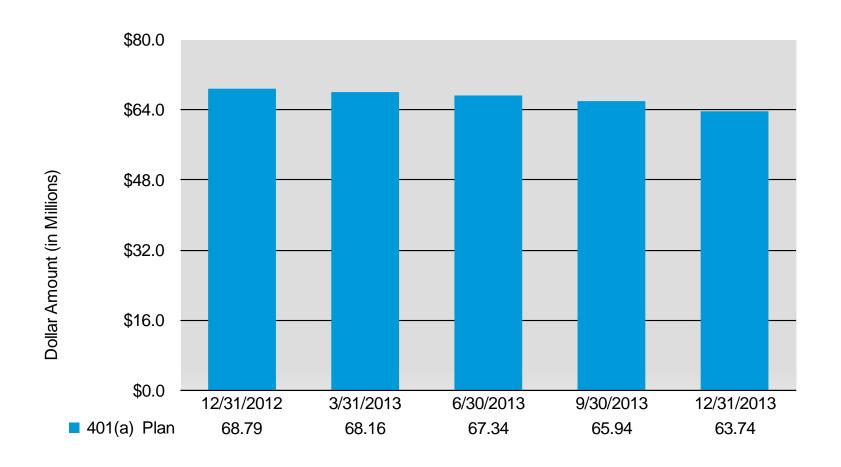




Age Group	Participants With Balances	Total Balance	Average Balance
	With balances	Datatice	Dalarice
OF and wader		50.00	50.00
25 and under	0	\$0.00	\$0.00
26-33	0	\$0.00	\$0.00
34-40	0	\$0.00	\$0.00
41-48	0	\$0.00	\$0.00
49-55	31	\$298,356.27	\$9,624.40
56-58	60	\$583,081.67	\$9,718.03
59-62	193	\$3,560,371.32	\$18,447.52
63-65	197	\$4,842,924.18	\$24,583.37
Over 65	1,121	\$54,454,811.95	\$48,577.00
Unknown Age	0	\$0.00	\$0.00
	1,602	\$63,739,545.39	\$39,787.48

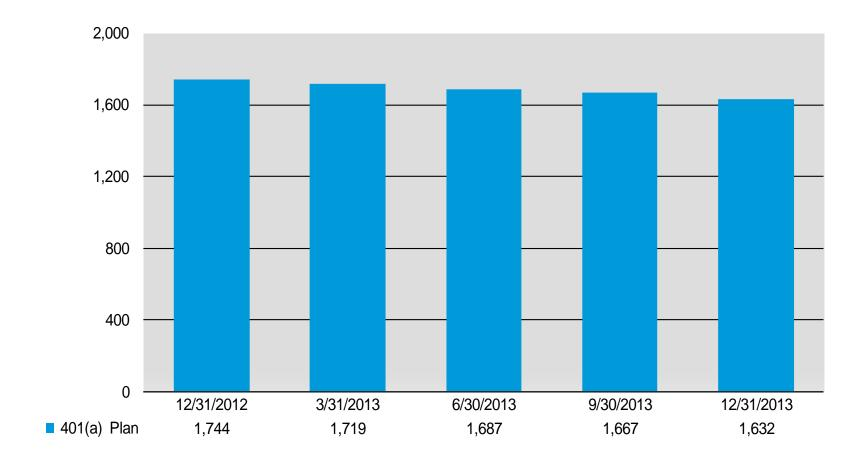
ASSET GROWTH





PLAN PARTICIPATION





BENEFIT PAYMENT DISTRIBUTION



Full Withdrawals

Benefit Payment
Death
Retirement
Separation of Service
Total Full Withdrawals:

Partial Withdrawals

Benefit Payment
Death
Minimum Distribution
Retirement
Separation of Service
Total Partial Withdrawals:

Periodic Payments

Beneficiary Payment Death Minimum Distribution Retirement

Total Periodic Payments:

7/1/2013 to 9/30/2013 10/1		10/1/2013	/1/2013 to 12/31/2013		
Amount	Pct	Count	Amount	Pct	Count
7,120	0.4%	2	19,324	0.8%	1
231,967	12.4%	7	223,153	9.5%	6
428,918	22.9%	23	470,312	20.1%	14
33,619	1.8%	1	0	0.0%	0
701,625	37.5%	33	712,789	30.4%	21
1,694	0.1%	1	0	0.0%	0
288,979	15.4%	6	53,910	2.3%	7
10,707	0.6%	7	37,750	1.6%	12
39,155	2.1%	10	69,621	3.0%	11
29,047	1.6%	3	34,276	1.5%	5
369,582	19.7%	27	195,558	8.3%	35
92,915	5.0%	27	133,763	5.7%	35
16,649	0.9%	3	10,218	0.4%	5
620,852	33.1%	204	1,203,805	51.3%	432
71,525	3.8%	34	88,525	3.8%	34
801,941	<i>42.8</i> %	268	1,436,311	61.3%	506
1,873,147	100.0%	328	2,344,658	100.0%	562

KEYTALK® STATISTICS



	Plan Totals			
	7/1/2013 to 9/30/2013		10/1/2013 to 12/31/2013	
Category	Total	Pct	Total	Pct
Change Passcode	25	96.2%	17	85.0%
Inq Acct Bal	1	3.8%	2	10.0%
Inq Tran Hist	-	0.0%	1	5.0%
GRAND TOTAL	26	100.0%	20	100.0%
	_			
Avg Unique Callers Per Month	33		35	
Avg Total Calls Per Month	44		54	
Avg Rolled to Customer Service Per Month	32		37	
Pct Transferred to CSR	72.7%		68.5%	

INTERNET STATISTICS



		Plan	Γotals	
	7/1/2013 to 9/30/2013		10/1/2013 to 12/31/2013	
Category	Total	Pct	Total	Pct
Account And Certificates Overview	16	14.4%	64	26.9%
Allocation And Asset Allocation	4	3.6%	7	2.9%
Disbursement Summary	11	9.9%	32	13.4%
Address Change	-	0.0%	1	0.4%
Beneficiaries	1	0.9%	2	0.8%
Change Passcode	2	1.8%	2	0.8%
Disbursement Summary	11	9.9%	32	13.4%
Email Address	3	2.7%	3	1.3%
Indic Data	3	2.7%	1	0.4%
Inq Acct Bal	2	1.8%	4	1.7%
Inq Acct Sum	-	0.0%	1	0.4%
Inq Bal Comparison	3	2.7%	3	1.3%
Inq Bal History	7	6.3%	10	4.2%
Inq Bene	11	9.9%	11	4.6%
Inq Fund Overview	1	0.9%	1	0.4%
Inq Fund Prospectus	1	0.9%	1	0.4%
Inq Fund Returns	1	0.9%	2	0.8%
Inq Funds Trnd	-	0.0%	1	0.4%
Inq Per Rate Return	9	8.1%	14	5.9%
Inq Stmt On Demand	1	0.9%	-	0.0%
Inq Tran Hist	6	5.4%	26	10.9%
Inquire Address	8	7.2%	11	4.6%
Order Passcode	1	0.9%	2	0.8%
Registration	6	5.4%	6	2.5%
Transaction Downloads	3	2.7%	1	0.4%
GRAND TOTAL	111	100.0%	238	100.0%
Avg Distinct Visitors Per Month	96		104	
Avg Number of Successful Logins Per Month	121		185	
Average # of Logins per Visitor	1.3		1.8	

DISCLOSURES



Great-West FinancialSM refers to products and services provided by Great-West Life & Annuity Insurance Company; Great-West Life & Annuity Insurance Company of New York, White Plains, New York; their subsidiaries and affiliates. Great-West Life & Annuity Insurance Company is not licensed to conduct business in New York. Insurance products and related services are sold in New York by its subsidiary, Great-West Life & Annuity Insurance Company of New York. The trademarks, logos, service marks, and design elements used are owned by Great-West Life & Annuity Insurance Company.

Core securities, when offered, are offered through GWFS Equities, Inc. and/or other broker dealers. GWFS Equities, Inc., Member FINRA/SIPC, is a wholly owned subsidiary of Great-West Life & Annuity Insurance Company and an affiliate of Great-West Life & Annuity Insurance Company of New York, White Plains, New York, and FASCore, LLC (FASCore Administrators, LLC in California).

Advised Assets Group, LLC is a federally registered investment adviser and wholly owned subsidiary of Great-West Life & Annuity Insurance Company and an affiliate of Great-West Life & Annuity Insurance Company of New York, White Plains, New York More information can be found at www.adviserinfo.sec.gov.